

Materials may not be reproduced in any edited form. Users wishing to obtain permission to reprint or reproduce any materials appe CCSU Office of School ~ Community Partnerships.

# **GET READY!**

Thank you for hosting a Central Connecticut State University student teaching candidate! You are making a critical investment in our future educators - and an impact on Connecticut's need for qualified, well-trained teachers. You are demonstrating your commitment by sharing your classroom, best practices, instructional and management strategies, and your own philosophy of education. We greatly appreciate your partnership.

To help prepare for this experience as a cooperating teacher, we encourage you to follow these guidelines. Please reach out to the Office of School and Community Partnerships (OSCP) and your candidate's university supervisor should you have questions or require assistance.

## **Before School Starts**

- Ask your teacher candidate about their personal interests, academic background, and pre-student teaching experiences.
- Be specific about classroom rules and policies.
- Indicate that the student teaching experience will involve more than just classroom teaching (working with the principal, counselors, parents, other faculty/staff members).
- Invite the teacher candidate to discuss their expectations of you.
- Determine/discuss the teacher candidate's primary goals and responsibilities for the first few days in the classroom.

## Prepare the Administration and Faculty

Inform the administration and faculty about the teacher candidate's arrival and introduce them at a faculty meeting. Involve colleagues in preparing for the arrival of the teacher candidate by asking them to:

- Help acquaint the teacher candidate with the total school program.
- Provide opportunities to observe their classes.

## **Prepare Orientation Materials**

Place copies of pertinent school information in a folder for the teacher candidate. Some suggestions are:

- School calendar, master schedule, time schedule, schedule of teachers' meetings.
- Fire drill and other emergency instructions.
- Copies of administrative forms such as textbook slips, passes, field trip forms, and attendance letters.
- Student handbook or school rules and cafeteria regulations.
- Map of the city or community and information about the community.
- Curriculum guide, pacing guide, unit guides, faculty handbook, and list of faculty members.

## Prepare the Classroom and Instructional Materials

- Provide a desk and chair and a place where the teacher candidate's personal belongings can be safeguarded.
- Obtain a (physical or electronic) set of textbooks/workbooks, teachers' manuals, teachers' guides, and course outlines for the teacher candidate.
- Prepare a seating chart of each class with which the teacher candidate will work.

#### **Prepare Your Students**

- Demonstrate enthusiasm for the teacher candidate's arrival.
- Introduce the teacher candidate as a co-teacher or intern, rather than as a student.
- Share some things about the teacher candidate that align with the values and interests of the school/classroom.
- Give students a feeling of responsibility for the initial orientation and acceptance of the teacher candidate.
- Explain that a university supervisor will be visiting to observe teaching techniques and class responses.
- Explain that when the teacher candidate is in charge, questions, and comments should be addressed to the candidate.

## Create Opportunities for the Teacher Candidate to Connect with Students

- Hand out/collect materials.
- Provide instructional support or enrichment to individual or small groups of students.
- Help students log onto technology or address technical issues.
- Help students individually during guided practice time in class.
- Present a brief historical anecdote or enrichment topic that pertains to that day's lesson.
- Prepare a bulletin board.
- Teach a mini lesson.
- Make copies and deliver materials to classrooms/teachers.
- Administer a test or retest.
- Assist with attendance to help in learning students' names.
- Take a restless student "for a walk."
- Create work examples by doing student assignments.
- Read and help correct sets of papers.
- Develop a collection of five-minute learning activities to use if a lesson ends sooner than planned.

#### **Establish Communication**

- Schedule a day/time to conference weekly.
- Create a meeting agenda to use your time efficiently.
- Keep a communication journal.
- Communicate frequently with the candidate's university supervisor and/or the Office of School-Community Partnerships.

#### **Office of School ~ Community Partnerships**

Barnard Hall, Room 327-02 Central Connecticut State University 1615 Stanley Street New Britain, CT 06050 860-832-2144

Barbara Budaj, Director

http://www.ccsu.edu/oscp

2 | Page

#### Contents

Get Ready!		1
Welcome		4
Student Teaching Calendar		5
Mission and Diversity Statements		6
Conceptual Framework		7
Student Teacher Support Team		8
Preparing for University Supervisor Visits/Observations	• • • • •	10
Information About Student Teaching		11
Attendance		12
Frequent, Open Communication		13
The Student Teaching Semester		16
Starting Out		16
Student Teaching Takeover Plan		17
Co-Teaching Models		18
Supervision of Instructional Planning		19
Reflection		20
Evaluation		21
Addressing Problems and Concerns		23
Removal from Student Teaching		24
The Cycle of Reflective Teaching		25
CCSU Lesson Plan Template		26
edTPA Requirements		30
Appendix 1: Student Teaching Takeover Planning Sheet (Model)		34
Appendix 2: Student Teaching Planning Sheet (Blank)		37
Appendix 3: Student Teaching Evaluation (Generic)		39
Appendix 4: Stipend Form (Copy – Please Use Electronic Form via Email)		56

#### Welcome

Dear Cooperating Teacher:

Welcome to a very exciting semester! We greatly appreciate the commitment that you have made to support the development of our Central Connecticut State University student teacher candidates.

Student teaching is the culminating experience in the teacher education program at CCSU. Our candidates are required to apply the knowledge, skills, and dispositions about teaching and learning that they have cultivated throughout

their planned programs. In addition to preparing for students' learning needs and becoming part of your school community, they will be preparing edTPA portfolios and working on job applications. They will quickly realize how rewarding teaching is – and how much work is involved.

We ask that you hold our teacher candidates to high standards and support their growth as they strive to meet those standards. Provide balanced feedback, highlighting strengths and identifying areas in need of growth. Model how you plan, analyze data, reflect, and communicate. Give your candidate the opportunity to adapt your classroom practices to their personality and individual teaching style. Please also keep in mind that they are "students of teaching" and are not yet proficient in all aspects of effective teaching.

The success of your student teaching candidate will depend on the cooperative efforts of many people. Our hope is that the teacher candidate, cooperating teacher, and the university supervisor will form a triad with closely connected goals – all resulting in a positive and memorable student teaching experience. Collaboration is critical!

This handbook is designed as a resource for you and future cooperating teachers. We welcome your feedback and encourage you to reach out with suggestions. We have included a copy of the stipend form. This is for informational purposes only. You will receive an email with an electronic copy of this form (and a W-9 form) from me at the start of the semester. Please submit these electronic forms. This is a small token of appreciation for our dedication and support of our teacher candidates.

Please know that the Office of School ~ Community Partnerships is only a phone call or email away. We encourage you to reach out at any time. We are here to support you.

Best,

Barb Budaj

Barbara Budaj Director, Office of School ~ Community Partnerships Barnard Hall 327-02 860-832-2144 barbara.budaj@ccsu.edu

#### Spring 2024 Student Teaching Calendar



4 Page

Teacher Candidate Orientation	Thursday, January 11, 2024 4:30 PM – 6:00 PM CCSU Constitution Room, Memorial Hall
edTPA Orientation	Tuesday, January 16, 2024 4:30 PM – 6:00 PM CCSU Constitution Room, Memorial Hall
First Official Day of Student Teaching	Wednesday, January 17, 2024
End of First 8 Weeks	Tuesday, March 12, 2024
Start of Second 8 Weeks	Wednesday, March 13, 2024
edTPA Submission Due Date	Thursday, March 21, 2024
edTPA Results Anticipated	Thursday, April 11, 2024
End of Second 8 Weeks	Friday, May 10, 2024



#### **Mission Statement**

The Office of School ~ Community Partnerships (OSCP) supports the mission of the School of Education and Professional Studies in the preparation of professionals for elementary, secondary, special education, and K-12 educational settings. To accomplish this mission, the OSCP works collaboratively with CCSU faculty and department to ensure that teacher candidates are prepared to:

- Serve in the region, the state, and the nation.
- Apply principles of learning and assessment through a variety of technologies to guide our own best practice and that of practitioners in the profession.
- Develop knowledge, skills, and dispositions necessary for professional practice and community service through learning experiences that are rich in diversity of perspective, value, attitude and belief and that are enhanced by active reflection.

Guided by the purpose of *preparing professionals for service in diverse communities*, the OSCP works closely with state-wide school districts as well as the State Department of Education to secure appropriate placements for teacher candidates so that they may put theory into practice in a classroom setting.

#### **Diversity Statement**

The Office of School ~ Community Partnerships at Central Connecticut State University provides quality student teaching experiences, preparing teacher candidates to meet the needs of all learners in a global society. Student teaching placement will be secured in diverse settings, offering teacher candidates the opportunity to engage with students and families who represent considerable ethnic diversity across partner schools. The OSCP and teacher-preparation faculty will guide and support teacher candidates as they implement inclusive instruction in diverse classrooms. Through diverse teaching and learning opportunities, teacher candidates will engage in critical pedagogy and reflection aimed at understanding and narrowing the achievement gap.

The Office of School ~ Community Partnerships offers equal access to student teaching placements and support programs, maintaining high expectations for the success of all teacher candidates. The OSCP values the contributions of individuals and groups representing diverse ethnicities, races, genders, and sexual orientations in cultivating the next generation of teachers.



Materials may not be reproduced in any edited form. Users wishing to obtain permission to reprint or reproduce any materials appearing in this book may contact the CCSU Office of School ~ Community Partnerships.

6 | Page

#### **CCSU Conceptual Framework**

The conceptual framework is the guiding document that shapes and informs both the programs and the philosophy of the School of Education and Professional Studies. It also aligns closely with the professional standards that define program quality. Directly linked to our curriculum, the conceptual framework provides a basis for rigorous program assessment and consequently, for improvement of program outcomes.

The unifying theme for the conceptual framework is "Preparing Professionals for Service in Our Communities." The conceptual framework is comprised of the following themes (outcomes) and connected elements (proficiencies):

- 1. The education professional as active learner
  - a. possesses strong content knowledge in the arts and sciences;
  - b. communicates in multiple forms to diverse audiences;
  - c. possesses pedagogical knowledge for content to be taught; and
  - d. engages in habits of critical thinking and problem solving.
- 2. The education professional as facilitator of learning for all students
  - a. applies knowledge of human development across the life span (including physical, cognitive, social, and emotional growth);
  - b. respects and values all learners;
  - c. addresses the diversity of learning environments; and
- 3. The education professional as reflective and collaborative practitioner
  - a. makes informed and ethical decisions;
  - b. accepts responsibility for student learning;
  - c. engages in opportunities for professional growth; and
  - d. collaborates with colleagues, families, and the school community.

Note: These foundational tenets are based on the Connecticut Common Core of Learning and the Connecticut Common Core of Teaching.



#### **Student Teacher Support Team**

The student teacher support team consists of the teacher candidate, the cooperating teacher (you), and the university supervisor. Also available are the university seminar faculty, program coordinators, and the Office of School and Community Partnerships. This network is here to provide guidance and support, communicate regarding the needs of the teacher candidates, and troubleshoot if a problem should arise. Our goal is to maximize the student teaching experience and prepare the best teachers possible.

#### **Cooperating Teacher**

Cooperating teachers are the classroom teachers who host teacher candidates. These teachers have completed the Connecticut State Department of Education's Teacher Education and Mentoring (TEAM) program and act as the school-based supervisor. They provide primary, daily support and supervision for the teacher candidate. The cooperating teacher is a role model and resident expert. They share their classroom, students, time, talent, and passion with teacher candidates.

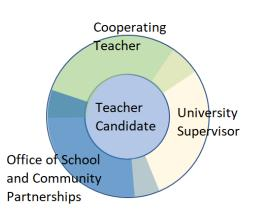
#### What is the role of the Cooperating Teacher?

To maximize the experience of the teacher candidate, a cooperating teacher should:

- Get to know the teacher candidate as an individual.
- Facilitate the teacher candidate's interactions with students from the first day.
- Schedule regular contact with the teacher candidate.
- Review all lesson plans at least 2 days in advance.
- Observe and analyze/reflect upon instructional delivery.
- Set realistic goals and discuss progress toward those goals.
- Brainstorm new ideas and methods to use when working with students.
- Discuss the curriculum being implemented.
- Discuss classroom management strategies that are implemented in the classroom.
- Share expectations with the teacher candidate.
- Work closely/communicate with the university supervisor.
- Increase expectations for the student teacher, as they assume greater responsibility.
- Collaborate with the teacher candidate and university supervisor to develop a smooth takeover plan.
- Observe the teacher candidate and provide specific feedback to improve teaching and learning.
- Help the teacher acclimate to the school and classroom; include the teacher candidate in all professional school and team meetings.

#### The University Supervisor

The university supervisor is the CCSU representative responsible for supervising the experience of a teacher candidate(s). The teacher candidate is continuing to learn to teach and in need of encouragement, reassurance, comfort, guidance, and instruction in specific skills. The supervisor provides such support and advice, whether on-site, through TEAMS/Zoom, or through email.



The teacher support team consists of the teacher candidate, the university supervisor, and the cooperating teacher. Other individuals both at the school and university provide additional support. Communication between all team members is critical.

#### What is the role of the University Supervisor?

To support the teacher candidate, ensure growth, and provide accurate feedback the university supervisor will:

- Assist the teacher candidate with adjustment to the profession of teaching.
- Outline the teacher preparation program responsibilities requirements, and class assignments in collaboration with the cooperating teacher.
- Observe the teacher candidate regularly (approximately one visit for every 10 days of student teaching). During this time, the university supervisor provides systemic feedback to the teacher candidate by helping the teacher candidate select an area of focus for classroom observations, conducting a preconference, and examining all aspects of a lesson plan. Following the observation, the university supervisor conducts a post-conference to review and analyze data collected during the observations and discuss student learning.

#### Whenever possible, conferences should include the candidate, university supervisor, and cooperating teacher.

- Provide a formal write-up of the observation through Taskstream no later than two working days after the observation.
- Confer with the cooperating teacher about the teacher candidate's progress, areas of needed growth, areas of improvement, and areas of talent.
- Help build and maintain strong relationships between the school/district and the university. The university supervisor is a liaison to the university and should be knowledgeable of university policy and program requirements.
- Provide detailed expectations and requirements for student teaching.
- Support the teacher candidate in preparing lesson plans, units, and a professional portfolio.
- Guide/advise the cooperating teaching in providing teacher candidates with effective student teaching experience. This may include special meetings with the teacher candidates to determine and support individual plans for growth.
- Evaluate the teacher candidate on an on-going basis and provide objective documentation to support the assessment of specific areas of the teacher candidate's knowledge, dispositions, and performance.
- Complete a summative evaluation and assigns a grade that reflects the teacher candidate's experience/performance.

#### **Establishing Communication**

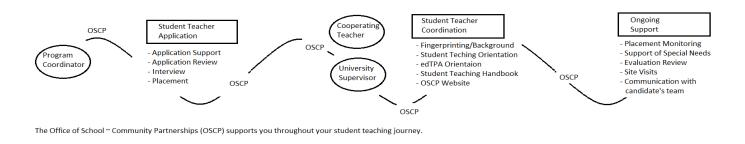
A critical component of a successful student teaching experience is open communication. Although there may be periods during the day to discuss situations, the teacher candidate and cooperating teacher should plan for a weekly, regularly scheduled conference. This "sacred" meeting time should be dedicated to planning for the week, discussing student concerns or insights, and reflecting on performance. It may be helpful to create a meeting agenda in order to use the time efficiently.

Some cooperating teachers and teacher candidates have found it helpful to keep a communication journal or shared Google document/folder. This journal/document/folder can be used to provide lesson feedback to the teacher candidate as well as promote ongoing dialogue between the teacher candidate and the cooperating teacher. The university supervisor may be included in this support communication – or establish separate communication.

To provide the foundation for future communications and collaboration, the university supervisor will regularly connect with both the teacher candidate and cooperating teacher. The university supervisor should reach out and make informal contact before the first observation to establish a support team, convey expectations, and answer questions.

#### The Office of School ~ Community Partnerships

As part of the School of Education and Professional Studies, the OSCP is responsible for building and maintaining strong relationships between local school districts, community members, and CCSU faculty and students. A primary responsibility of the OSCP is the placement, monitoring, and support of student teachers. Therefore, the OSCP is in frequent communication with school districts.



#### Preparing for University Supervisor Visits/Observations

The university supervisor will be visiting regularly throughout the semester. They will observe your teacher candidate, conference with them (and with you), and provide formative feedback for the candidate. To achieve the desired level of support for the candidate's growth and development as a Connecticut educator, the OSCP requests that supervisors observe teacher candidates at least once every ten days. Observations should be in-person.

Typically, supervisors set specific dates and times that coordinate with the teacher candidate's schedule. Supervisors do have the right to make unannounced visits as they deem appropriate. (These should be coordinated with the cooperating teacher.)

To help prepare for and facilitate planned observations, the teacher candidate will:

- Inform the school office that the university supervisor (provide their name) will be visiting.
- Secure a private room or space for the post-observation conversation.
- Provide a hard copy of the lesson plan and related materials for the day of the observation.
- Have their lesson plan binder ready for your supervisor's review. All materials should be clearly labeled.
- Provide a workspace for the supervisor to sit during the observation.
- Discuss with you regarding how to address the presence of the supervisor with the students for the first visit.
- Provide a written reflection of the lesson to the supervisor no later than 8:00 pm the day of the visit.
- Have the next observation scheduled by the end of the current visit.

Regular semester visits provide the teacher candidate with important feedback to support their growth. This feedback is typically done in a traditional fashion with the supervisor setting a specific date and time, reviewing the lesson plan in advance, and allocating conference time before and after the lesson. During the course of the semester, the supervisor may want to consider a different approach that includes a video recording of the teacher candidate. (The cooperating teacher may wish to facilitate the recording.) This gives the teacher candidate the opportunity to view themselves before engaging in a reflective conversation. Teacher candidates who have done this in the past have share that the process provided insights they would not otherwise have had.

# Effective communication is at the heart of supervision. Feel free to contact the university supervisor outside of their regular visits – particularly if problems arise or the teacher candidate is struggling.

#### Information About Student Teaching

The *Get Ready!* section on page 1 of this handbook addresses preparations for your student teacher. There are, however, additional items to consider.

## Fingerprinting/Background Check/Onboarding

,

The process for onboarding is different for every district. At the time that a district accepts a student teacher, directions for paperwork and fingerprinting are typically shared. As teacher candidates should not enter your school until the onboarding is complete, the teacher candidates should have taken care of all requirements prior to their start date. If there is a requirement outstanding, the cooperating teacher may serve as a liaison between the candidate and HR/central office. The cooperating teacher may also reach out to the Office of School and Community Partnerships to address outstanding items.

#### **Pre-Season Professional Development and Meetings**

Your student teaching candidate should start the first day of their semester. If your district is offering pre-season professional development or faculty meetings, we encourage you to invite your teacher candidates. We want candidates to experience all aspects of being a teacher! This will also introduce them to your school community.

#### **Block Scheduling**

In school districts following a block schedule (90-minute periods), the teacher candidate must prepare for and teach two daily blocks and participate in an academic support experience such as intervention, math lab, writing center, tutoring, or enrichment.



For students in secondary education, we ask that teacher candidates be responsible for **no more than three preps** (separate courses to prepare for). If a special situation should occur where more than three preps are associated with a teaching load, the cooperating teacher and university supervisor should contact The Office of School ~ Community Partnerships.

#### Use of Teacher Candidates as Substitutes or Hires

Graduate and undergraduate teacher candidates **may not** serve as a substitute for the cooperating teacher or another teacher while they are student teaching. **Although the teacher candidate may be performing most or all of the duties of the classroom teacher, a substitute teacher must be hired by the district – even during the "full takeover" period**. Additionally, the candidate cannot be hired by the district in any capacity while student teaching.

#### **Teacher Candidates Left Alone in the Classroom**

At some point during the student teaching experience, the cooperating teacher may leave the room for a period of time. This should only take place once the cooperating teacher feels the teacher candidate has demonstrated strong classroom management skills and has had an opportunity to successfully execute a lesson plan. However, the cooperating teacher should be readily available. The teacher candidate should not be left alone for extended periods of time. The cooperating teacher is legally responsible for the classroom, whether they are present or not.

#### **Student Teaching Seminar**

Most programs conduct a student teaching seminar that runs concurrently with the student teaching experience. This is the only course a student may take during the student teaching semester. Although the specific objectives for the seminar vary across programs, the focus of the seminar is to reflect on and process the student teaching experience. Often the instructor will have specific assignments to help internalize the teacher candidate's learning and growth. It is an essential and required part of student teaching.

#### Concerns

If at any time during the teacher candidate's placement, you feel that your students or the teacher candidate are not positively benefitting from their student teaching experience, please contact the university supervisor and the Office of School and Community Partnerships immediately. We understand that the teacher candidate is a guest in your classroom community. Our goal is to help ensure that the semester is positive and productive for all.

#### Attendance



Teacher candidates are expected to maintain excellent attendance at their assigned placement(s). When a teacher candidate is absent for more than two days, they must make up the time at the end of the student teaching placement, extending the last day past the official end date set by the OSCP.

The teacher candidate is held to these expectations to ensure focus on student teaching – and your classroom.

- All teaching assignments are for the full school day. The teacher candidates are expected to be at school during the same period as the classroom teacher. The only reason a teacher candidate may be excused earlier than the end of a school day is to attend a scheduled seminar class at the university.
- The schedule of teaching days that are followed during student teaching **must conform to that of the school**, not to that of the university. Dormitory teacher candidates must arrange housing for periods of time when dormitories are closed. School holidays and university holidays do not always coincide. Teacher candidates will **follow the school district's calendar** and not the vacation of the university.
- It is expected that teacher candidates will attend after-school meetings, such as department/grade-level meetings, workshops, faculty meetings, parent-teacher conferences, and after-school events unless such meetings interfere with seminar time. In such situations, the teacher candidate should approach the university instructor for permission. Teacher candidates may not leave early to coach or work. The only exception would be to leave school at an appropriate time to attend the discipline's student teaching seminar.
- Teacher candidates are *strongly* urged not to hold employment during the student teaching semester. If it becomes necessary for the teacher candidate to work, it is recommended that employment be on the weekends, so as not to interfere with student teaching responsibilities.
- On occasion, teacher candidates are offered positions in districts starting before the end of the semester. The OSCP may consider releasing the teacher candidate for a position only when the candidate has completed their responsibilities as a student teacher and submitted their edTPA portfolio.

Teacher candidates should **contact the classroom teacher and university supervisor** when it is apparent an absence is necessary. For every lesson that a teacher candidate is responsible for – and will miss due to absence, the candidate must make the lesson plan(s) and have the necessary materials available for the cooperating teacher to use to teach the lesson.

Absences are permitted only for exceptional situations such as death in the family, serious illness, or the observance of religious holidays. Holiday trips, doctor appointments, family functions, or job interviews are not considered excusable absences, as the student teaching semester is part of a planned program.

#### Weather-Related Absences

Connecticut weather can be unpredictable. Teacher candidates are expected to follow the schedule and teacher protocols of the district with regards to late opening, early dismissals, and school closures. While this information is posted on district websites and by news organizations each school has a specific procedure for communicating schedule changes. It is the responsibility of the teacher candidate to become aware of this information and relay it to the university supervisor as necessary.



13 | Page

If districts are closed due to weather for an extended period, a decision regarding making up the days missed will be made the by Office of School and Community Partnerships in conjunction with the Dean's Office. In such situations, the OSCP will be in close communication with teacher candidates, cooperating teachers, and university supervisors.

#### **Frequent, Open Communication**

Frequent, open communication is the most effective way to provide feedback to teacher candidates. This helps to ensure that there are no surprises during the final student teaching evaluation. Below are some helpful strategies to help you engage your teacher candidate in a reflective conversation:

- Share concrete evidence.
- Avoid absolutes, opinions, and evaluation. •
- Refer to the Common Core of Teaching as well as the evaluation tool (Appendix 3).
- Word communication in a positive manner. •
- Clarify assumptions by asking questions that lead the teacher candidate to draw their own conclusions.
- Avoid "why did you..." questions. •
- Keep the focus on student learning.
- Provide balanced feedback "glows" with "grows"; address critical items without inundating the • candidate with advice; reflect on content and classroom management.
- Share your reflections on your own lessons this will serve as a model for your teacher candidate • when they reflect on their own practice.
- When possible, provide critical feedback after a lesson is complete and you are meeting 1-1 with a student teacher. Providing feedback "in the moment" during a lesson can negatively impact the confidence of a teacher candidate and disrupt the momentum of a lesson.

A critical component to a successful student teaching experience is open communication. Although there may be periods during the day to discuss situations, plan to have a regularly scheduled weekly conference. This "sacred" meeting time should be dedicated to planning for the week, discussing student concerns or insights, and reflecting on the teacher candidate's performance. It may be helpful to create a meeting agenda in order to use your time efficiently. Some cooperating teachers have found it helpful to keep a communication journal. This journal can be used to provide lesson feedback to the teacher candidate as well as ongoing dialogue between you and the teacher candidate.

#### **Principles for Conferencing Success**

- 1. Establish a positive tone.
- 2. Control the conference.
- 3. Focus on key issues.
- 4. Include positive comments.
- 5. Develop a plan of action.
- 6. Summarize the conference.

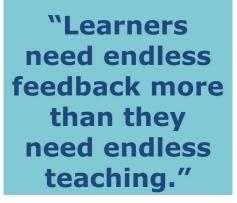
#### Conferencing with a Struggling Teacher Candidate

- 1. Be direct.
- 2. Listen with compassion.
- 3. Do not waiver.
- 4. End with mutual understanding of next steps.

#### **Teacher Candidate Feedback: Formative**

Feedback to foster instructional improvement:

- 1. Give feedback at the earliest possible time following the observation.
- 2. Be specific rather than general. "You did not listen to student responses" is not as impactful as recapping a specific situation by saying, "When you asked how students determined the slope, many hands were raised. Then you answered the question yourself."



Grant Wiggins, *Less Teaching and More Feedback*, ASCD Inservice

- 3. Use descriptive rather than evaluative language. Avoiding evaluative language reduces the need for the teacher candidate to become defensive and make excuses.
- 4. Center the feedback around the areas that the teacher can do something about and change.
- 5. Use questions such as:
  - a. What did you like about the lesson?
  - b. As you were teaching the lesson, how did you feel?
  - c. Did the lesson go as you had planned?
  - d. If you were to re-teach the lesson, what would you do differently?
  - e. What will you do with this group tomorrow? Why?
  - f. What data do you have from this lesson? What does it tell you?
  - g. What help do you need from me?
- 6. Feedback can be very effective when it is given in response to questions the teacher candidate asks about their own teaching practice.
- 7. Prior to a class, ask the candidate what aspect of teaching/learning that they would like for you to focus on.
- 8. When offering constructive feedback, consider these questions:
  - a. Is the person ready to receive the suggestions/feedback?
  - b. Are you going to be available for a lengthy discussion?
  - c. Has the teacher candidate heard this before?
  - d. What specific suggestions can be made for improvement?
- 9. Create a specific timeline for improvement and change.
- 10. Was the objective for the conference accomplished?
- 11. Use closure to summarize the important points.

#### **Teacher Candidate Feedback: Summative**

Summative evaluation usually occurs at the end of a period of learning in order to generate a grade/score that reflects the teacher candidate's performance. The university supervisor is responsible for the summative grade. It is expected that they will consult with the cooperating teacher prior to finalizing this score.

#### **Differentiating Support for Teacher Candidates**

It is the responsibility of the teacher candidate's support team to meet the needs of the teacher candidate as they become a capable beginning teacher. Just as effective elementary and secondary educators differentiate their instruction to scaffold each student toward success, teacher candidates may need differentiated preparation from cooperating teachers and university supervisors. Teacher candidates' needs will vary based on readiness and personality factors. The cooperating teacher and university supervisor should feel comfortable differentiating their mentorship of each individual teacher candidate. Some teacher candidates will need more supports in place to help them succeed, and others will be able to take off without much direction in the first few weeks of the placement. Below are some suggestions for additional supports you may need to put in place for teacher candidates who need more explicit instruction or time to develop:

- Detailed feedback on lesson plans using the lesson plan rubric as a guide.
- Co-teaching.
- Have the teacher candidate observe a lesson and then reflect on each aspect of the lesson planning template.
- Videotape lessons and reflect together.
- "Think aloud" for the teacher candidate about your planning process or in a post-lesson reflection session.
- Co-plan initial lessons with teacher candidates and gradually shift to independent planning.



#### **The Student Teaching Semester**

#### Length of Student Teaching Placement

The duration of a student teaching placement differs according to the individual program. Student teaching officially begins on the first day of the new semester. A calendar of start and end dates is included this handbook. Should a student require special consideration or accommodations with respect to a placement start or end date, the OSCP will discuss the situation with the cooperating teacher, university supervisor, and program coordinator, and follow up with a determination in writing.

Elementary and Secondary Candidates: One 16-week placement All-Level/K-12 Candidates: Two 8-week placements

Within this time frame, each teacher candidate is expected to assume the full teaching load of the cooperating teacher for an extended period.

#### **Starting Out**



#### **Introductory Phase of Student Teaching**

The introductory phase of student teaching involves observation and teacher assistant activities. This phase will last for a period of time commensurate with the teacher candidate's readiness to assume teaching responsibilities. The cooperating teacher will add teaching periods to the candidate's schedule as their competence and confidence grow. A blank handout of the "Take-Over Plan" (Appendix 2) is included in the back of this handbook to help organize a smooth transition.

Observation of the cooperating teacher in action during the introductory phase is an invaluable learning experience. Through observation, candidates learn many strategies that will smooth their transition and increase performance efficacy. Errors committed by the beginning teacher candidate can often be avoided with careful attention to the cooperating teacher's classroom procedures.

During periods of observation, the teacher candidate should consider the following:

- How the teacher develops rapport with students.
- How class standards are developed and maintained.
- How discipline is managed and special situations are handled.
- How students share in planning and leadership.
- How the teacher communicates the purpose(s) of the lesson.
- What motivating techniques are implemented.
- What instructional materials are used and how they are introduced.
- How the teacher use questioning to promote student involvement and facilitate learning.

Observation is only one component of the introductory phase of student teaching. From the first day in the classroom, the teacher candidate should be actively participating in learning activities and supporting the needs of the teacher and students. These initial contributions may not be exciting or glamorous. They are, however, critical to

establishing yourself as an integral part of the community. Actions of the student teacher during the introductory phase include:

- Handing out/collecting materials
- Assisting with attendance to help learn students' names
- Helping students log onto technology or address technical issues
- Making copies and delivering materials to classrooms/teachers
- Taking a restless student "for a walk"
- Arranging displays for teaching purposes
- Creating work examples by doing student assignments
- Tutoring students 1-1
- Providing instructional support or enrichment to small groups of students
- Teaching mini-lessons
- Correcting assessments or providing written feedback
- Participating in team planning and organization
- Attending faculty, department, and/or Board of Education meetings
- Participating in student government and co-curricular activities

#### **Student Teaching Takeover Plan**

The teacher candidate is learning to teach. They will need encouragement, reassurance, comfort, guidance, instruction with specific skills, and insight into complex causes of behavior. Therefore, we encourage the cooperating teacher and teacher candidate to create a "Takeover Plan." This plan will provide the teacher candidate with clear expectations and the time needed to prepare. We encourage teacher candidates to use the first two weeks of their placement to develop their relationships with students and the classroom teacher. They should also become familiar with the district's curriculum and grade-level outcomes. This is also an excellent time to have the teacher candidate observe other teacher teachers, assist with routine tasks, and attend to edTPA requirements.

The takeover of the classroom responsibilities should be gradual. As the teacher candidate develops their competency, the cooperating teacher will incrementally assign additional instructional responsibilities, building up to "full takeover" for a minimum of 3 weeks. (In All Level/K-12 programs where the candidate has two 8-week placements, 2 weeks of full takeover per placement is expected.) The return of the teaching load should also be a gradual process with the cooperating teacher slowly re-assuming teaching responsibilities. A sample takeover plan is provided in Appendix 1. A blank planning sheet can be found in Appendix 2.

#### **Helpful Hints for Takeover**

- Start with the most accommodating class (secondary/all-level candidates). After an initial positive experience with one group of students, the candidate will be better prepared to handle a more challenging class.
- Start with a content area with which the candidate feels most confident.
- A daily discussion of the lesson plans should take place to review objectives, materials, procedures, and instructional alternatives. Plans should be divided into time segments to help the teacher candidate pace the lesson. The cooperating teacher should provide specific and actionable feedback.
- All lesson plans are due 2 days in advance of the lesson. After the candidate integrates the suggested changes into their lesson plan, the candidate and cooperating teacher should review the new plan.
- The teacher candidate should continue to use the classroom structure that the cooperating teacher put in place. This includes classroom procedures and standards for behavior. As candidates assume more teaching responsibilities, they may make some adjustments after discussing them with the cooperating teacher.

- If possible, the cooperating teacher should give a model lesson that the teacher candidate can follow in another section of the same course.
- Initially, the cooperating teacher should remain in the classroom to observe and to take notes for the purpose of highlighting effective practice, encouragement, and review of growth. It is NOT a good practice to assign a class to a candidate then leave them alone to "figure it out."
- The cooperating teacher's role in the classroom should decrease gradually, until eventually the teacher candidate takes on complete responsibility for the class. However, the cooperating teacher should always be easily accessible to the teacher candidate.
- The cooperating teacher should encourage the teacher candidate to self-evaluate daily and to be flexible regarding expectations for their accomplishments. It is helpful when the cooperating teacher models reflective practice.
- In addition to brief informal exchanges each day, it is important to establish a "sacred" time(s) to meet formally each week. Be specific in assignments for teacher candidates; remember to include completion dates. Provide specific guidance and direction when assignments are made. In the assignments, make clear what is expected, how you wish it done, and where to access necessary resources.
- While observing your candidate, keep track of comments/suggestions that you want to share with them. Then wait for an appropriate time to discuss your observations away from the students.
- Allow the teacher candidate as much freedom as possible to experiment. They need to practice incorporating strategies learned in their coursework, as well as figure out how to implement their own ideas.
- Communicate regularly with the university supervisor regarding the teacher candidate's experience.

## **Co-Teaching Models**

As the teacher candidate gradually assumes the primary role of instruction, the cooperating teacher remains an integral member of the classroom community. During the complete takeover period, it is not uncommon for the classroom teacher to remain in the room, working on curriculum development, intervention/enrichment with groups of students, or preparing for future learning activities.

We encourage cooperating teachers and teacher candidates, with support from the university supervisor, to consider a team-teaching model. While team-teaching (co-teaching) is not new in schools, it is an effective model to support the student teaching experience. It affords the opportunity for consistent mentoring, providing the teacher candidate with the time, modeling, and support necessary to gain skills and confidence for effective teaching. Below are descriptions of the most common six approaches to coteaching (<u>https://ctserc.org/component/k2/item/50-six-approaches-to-co-teaching</u>):

- **One Teach, One Observe**. While one teacher is facilitating, the other is observing and gather data regarding student performance. Co-teachers can determine in advance what types of observational information to gather and agree on a system for data collection. Afterward, the teachers analyze the information together.
- **One Teach, One Assist**. One teacher has primary responsibility for teaching, while the other teacher circulates around the room providing unobtrusive assistance to students as needed.
- **Parallel Teaching**. The class is divided into two groups, changing the student-teacher ratio. The teachers cover the same information, with more opportunity for individual students to respond.
- **Station Teaching**. Teachers divide content and students. Each teacher then teaches the content to one group, then repeats the instruction for the other group. If appropriate, a third station may allow for independent student work.
- **Alternative Teaching**. One teacher takes responsibility for the large group, while the other works with a small group of students.
- **Team Teaching**. Together, both teachers deliver the same instruction at the same time. This is referred to as "tag team" teaching.

18 | Page

The table below describes specific examples regarding how the co-teaching model may look in the classroom:

One teacher does:	The other teacher does:
Facilitating whole-group instruction	Modeling notetaking on the (Smart)board
Taking attendance	Collecting/reviewing homework; introducing a social or study skill
Passing out papers	Reviewing directions; modeling a problem on an assignment
Giving instructions orally	Writing down instructions on the (Smart)board
Checking for understanding with a large heterogeneous group of students	Checking in with students requiring additional assistance (IEP/504)
Circulating, providing 1-1 support as needed	Providing instruction to the whole class
Preparing half of the class for one side of a debate	Preparing the other half of the class for the opposing side of the debate
Facilitating whole-group instruction	Circulating, using proximity to support behavior management
Re-teaching or pre-teaching a small group of students	Monitoring a large group as they work on practice materials
Facilitating sustained silent reading	Reading aloud quietly with a small group
Reading a test aloud to a group of students	Proctoring the test silently with a group of students
Facilitating stations or groups	Also facilitating stations or groups

Adapted from Murawski & Dicker (2004). Tips and strategies for co-teaching at the secondary level. Teaching Exceptional Children, 36(5) 52-58.

#### **Supervision of Instructional Planning**

- Together with the teacher candidate, develop a mutual understanding of the goals for, and the content involved in the areas to be taught.
- Together with the teacher candidate, develop an understanding of the developmental level and the interests and abilities of the group of learners.
- With the teacher candidate, explore a variety of approaches to, and techniques appropriate for, a given teaching assignment.
- Make available to the teacher candidate resources for teaching particular areas of the curriculum.
- Broaden the teacher candidate's background by encouraging the candidate to use a variety of methods and materials in their teaching.
- Model for the teacher candidate how to incorporate information about learners in their planning for teaching; encourage teacher candidates to follow your model.
- Model for the teacher candidate how to use data from one lesson to improve planning for subsequent lessons; encourage teacher candidates to follow your model.
- Model flexible implementation of lesson plans to address student needs; encourage teacher candidates to follow your model.
- Develop necessary competencies as assessed by the Connecticut Common Core of Teaching.
- Support teacher candidates in the development of assessments aligned with district and state standards/testing.
- Model how to be a reflective practitioner.

19 | Page

#### Reflection

As the cooperating teacher, you play an important role in helping teacher candidates see the connection between teaching and learning through reflection. This is the first time that CCSU students will engage in reflection as part of an ongoing process over several weeks. They will require guidance in using data generated through student work – and using that data to make future instructional decisions. This is a skill that you will need to model and coach. Below are some questions that may assist you as you work with your teacher candidate.

- How did you use students' prior knowledge and your curriculum standards in determining the learning objective for this lesson?
- How did you determine the objective's criteria? How did you communicate this to students?
- Describe how the planned learning activities were designed to meet the needs and interests of our learners.
- Did you anticipate that a particular student might have difficulties? How did you accommodate/scaffold learning so that this student would be successful?
- How did you monitor for understanding during the lesson? Did you find that you had to adjust the lesson based on student responses?
- What evidence do you have for student learning or understanding? Are there any patterns?
- What will you plan next for students who demonstrated understanding? For those students who did not?
- What surprised you about the lesson and student performance/achievement? Why?
- If you could teach this lesson again, what changes would you make? Why?

Adapted from CSDE Title 2 Project Training Materials.

## **Ongoing Evaluation/Feedback**

Ongoing evaluation and supportive documentation are essential during the student teaching experience. With the opportunity to observe teacher candidates daily, the cooperating teacher in the position to identify incremental growth and address patterns of practice.

The experience of evaluation can be challenging, especially when a teacher candidate is struggling. Here are some simple tips to consider in your role as an evaluator.

- Feedback should be continuous throughout the student teaching experience.
- Constructive criticism should be selective. Start with an area of growth that can be easily addressed and improved.
- Typically, classroom management should be addressed early in the experience.
- Use the **post-lesson conference** to affirm good practices, then address aspects of the lesson that need changing.
- Highlight the value of making mistakes. Model how to reflect on and grow from your mistakes.
- Evaluate the effectiveness of the teacher candidate's work through the particular areas of focus found in the Connecticut Common Core of Teaching (Appendix 3).
- Document your observations and suggestions. Maintain a physical or virtual folder with your notes and other relevant material.
- Meet informally with the candidate on a daily basis. Hold formal evaluation meetings weekly.
- Review and approve (after edits from your feedback) the candidate's lesson plans prior to implementation.
- Observe the teacher candidate's work in a variety of teaching situations.
- Show the teacher candidate how to analyze the work that their students produced while the candidate was teaching. Have the candidate practice this frequently.
- Try to remain objective about the performance of a teacher candidate. All teacher candidates will struggle at times.

#### Evaluation

Well-documented observations and evaluation reports are essential during the student teaching experience. All written feedback from the cooperating teacher and university supervisor should be valued, reflected upon, and kept in an organized, readily available place. In addition to written formative feedback, the university supervisor performs formal observations and completes a "disposition assessment" survey.



The university supervisor will observe the teacher candidate at least once every other week – and submit an evaluation of the visit in CCSU's Taskstream electronic portfolio. This evaluation will outline specific behaviors that the teacher candidate is demonstrating. It will include specific information regarding the teacher candidate's planning, implementation, management, communication, and evaluation. This documentation should also include specific strengths that the teacher candidate is demonstrating, as well recommendations to address areas that are still developing.

The university supervisor is particularly essential at two points in the student teaching experience: the mid-evaluation and the final evaluation. These are excellent opportunities for team reflection with the university supervisor, cooperating teacher, and teacher candidate. In addition, the cooperating teacher can welcome the university supervisor to sit in on conferences involving the unit plan or the goal-setting plan. This team interaction results in a clear and coherent understanding of the teacher candidate's progress and performance and maximize the student teaching experience.

#### Grade for Student Teaching

The university supervisor has the responsibility of assigning the final grade for student teaching. It is expected that they will confer with the cooperating teacher before determining the grade. (The cooperating teacher and university supervisor will evaluate the teacher candidate in terms of areas of strength/need for improvement at the mid-term evaluation.)

This general guide shows what each letter grade represents. Further clarification regarding grade determination is on the following page. The teacher preparation team should discuss this information at the beginning of the student teaching placement and refer to it throughout the semester.

**A** After appropriate support and time have been provided by the cooperating teacher and/or university supervisor, the teacher candidate consistently and effectively demonstrates high quality work with minimal assistance from the cooperating teacher.

After appropriate support and time have been provided by the cooperating teacher and/or university supervisor, the teacher candidate demonstrates quality work, but may require some guidance and ongoing support from the cooperating teacher.

В

#### С

After appropriate support and time have been provided by the cooperating teacher and/or university supervisor, the teacher candidate consistently and effectively demonstrates adequate work. However, the candidate requires consistent support from both the cooperating teacher and university supervisor.

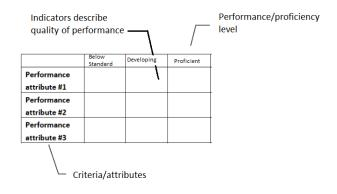
#### **Essential Attributes on the Evaluation Rubric**

The final grade is based on the teacher candidate's performance with respect to the CCSU Student Teaching Evaluation Rubric. This rubric aligns with the <u>Connecticut Common Core of Teaching (CCT) Rubric for Effective</u>

<u>Teaching 2017</u>. It also contains subject-specific criteria, or "attributes." It is important for the teacher candidate to read the Evaluation Rubric, understand it, and become familiar with the criteria for which proficiency levels/grades are determined. A generic evaluation document is located at the end of this handbook.

Of the criteria used on the CCSU Student Teaching Evaluation Rubric, 18 have been designated "essential." This means that the teacher candidate's final grade depends specifically on these standards:

- 1. Rapport and positive social interaction
- 2. Respect for student diversity
- 4. High expectations for student learning
- 7. Routines and transitions are appropriate to needs of students
- 8. Content of lesson plan is aligned with standards
- 9. Content of lesson appropriate to sequence of lessons and appropriate level of challenge
- 11. Literacy strategies
- 12. Strategies, tasks, and questions cognitively engage students
- 15. Ongoing assessment of student learning
- 17. Content accuracy
- 18. Content progression and level of challenge
- 24. Ongoing assessment of student learning
- 25. Feedback to students
- 26. Instructional adjustment
- 27. Teacher self-evaluation and reflection and impact on student learning
- 28. Response to feedback
- 31. Contribution to professional learning environment
- 32. Ethical use of technology



#### **Proficiency Levels**

Proficient:	Indicator fully Met
Developing:	Indicator Partially Met
Below Standard:	Indicator Not Met

#### **Proficiency Requirements for Grade**

- A The teacher candidate must score *proficient* on at least 17 of the 18 essential attributes highlighted, and have no items scored as *below standard*.
- A- The teacher candidate must receive a score of proficient on at least 15 of the 18 essential items highlighted and have no items scored as *below standard*.
- B The teacher candidate must score of *proficient* on at least 10 of the 18 essential attributes highlighted, and have no items scored as *below standard*.
- C The teacher candidate may have no more than 1 attribute scored *below standard*.
- F The teacher candidate scored *below standard* on more than one attribute.

Even if a teacher candidate's performance is outstanding, they cannot earn an A+. The highest grade possible is A.

#### **Final Evaluation**

The final evaluation provides an overall appraisal of the teacher candidate's performance. The evaluation should reflect the teacher candidate's present level of development by providing a clear picture of the teacher candidate's progress in relation to the performance indicators for a beginning teacher.

The final evaluation should be discussed collaboratively by the university supervisor and the cooperating teacher, with the university supervisor entering scores into Taskstream. When the university supervisor reviews the final evaluation with the student teacher, additional goals may be set to promote the candidate's continued growth.

Teacher candidates are encouraged to regularly self-assess their own progress using the evaluation instrument so that they are familiar with expectations and are able to monitor their own growth.

#### **Addressing Problems and Concerns**

Open and frequent communication among the candidate, the cooperating teacher, and the university supervisor is the key to a successful student teaching experience. When this professional team maintains high levels of effective communication, teacher candidate growth is maximized, and problems are minimized. However, if problems do arise during student teaching, the following steps should be taken to address the concern:

- 1. Any issues or concerns that arise related to the performance of the candidate should be discussed with them by the cooperating teacher and the university supervisor.
- 2. If the issue is not resolved, the cooperating teacher, university supervisor, and candidate will meet to develop a "focus form" for the candidate. The Office of School ~ Community Partnerships (OSCP) may be called in for this step as deemed necessary by the supervisor and/or cooperating teacher. The focus form will describe the issue or concern and inform the candidate of specific suggestions, expectations, and time frame for improvement or correction. The focus form should be based on data from the cooperating teacher, university supervisor, and other parties. Data can in include observation records, lesson plans, and the mid-term evaluation. The focus form should be signed and dated by the candidate, cooperating teacher, and university supervisor. The original form should be sent to the OSCP with copies provided to the candidate, cooperating teacher, and university supervisor. Once finalized and delivered to the candidate, the focus form will be implemented. The cooperating teacher and university supervisor will revies the candidate's progression the dates specified in the focus form.
- 3. If the issue or concern is not satisfactorily addressed after implementing the focus form, the candidate may then be removed from student teaching depending on the nature and severity of the problem or concern including the candidate's unwillingness or inability to comply.
- 4. At any time during a placement the cooperating teacher has the right to have the candidate removed from the classroom setting if K-12 student progress is being negatively impacted. In such situations, the University need not comply with the previous three steps.
- 5. The recommendation to remove a candidate from the placement must come from the cooperating teacher, university supervisor, district administrator, program coordinator, or OSCP. The recommendation is sent to a Competency Review Team, comprised of the university supervisor, program coordinator (or department chairperson), OSCP, and a SEPS representative appointed by the Dean. Please note that a candidate may be removed from a student teaching placement for the following reasons:
  - The cooperating teacher, school administration, or district personnel as for the candidate to be removed from the student teaching placement.
  - The candidate requests to be removed from a placement with the understanding that another placement will not be available.

23 | Page

- Extended or frequent absences or repeated tardiness.
- Lack of daily lesson planning.
- Failure to adhere to the cooperating teacher or university supervisor's instructions.

- Inappropriate or unprofessional behavior, attitudes, or attributes that negatively impact performance as a teacher.
- Inappropriate responses in various contexts that negatively affect performance as a teacher.
- Falsification of information or documentation.
- Failure to maintain confidentiality of all information concerning colleagues and students obtained during the educational process.
- Failure to demonstrate integrity and honesty in written and verbal communications, documentation, and coursework related to the Professional Program for Teacher Certification.
- Conviction of crime of moral turpitude or crime that in the opinion of the University would impair standing with the School of Education and Professional Studies.
- Other due and sufficient cause.
- 6. The Competency Review Team will meet to discuss the related issues/concerns. Data from the cooperating teacher, university supervisor, and other parties will be reviewed at this meeting. Such data includes observation records, lesson plans, the mid-term evaluation, previous focus form(s), and results from the previous focus form(s). The team may request that the candidate attend the meeting. Based on the data provided, the Competency Review Team will make a recommendation regarding the candidate's status in student teaching. This recommendation will be submitted to the Dean who makes the final decision.

#### **Removal from Student Teaching**

When such removal is the result of an unsuccessful internship experience, the candidate will not be given the option to begin a second assignment in another school that same semester. Grades for the internship will be issued according to university policy. The candidate may be permitted to repeat student teaching during a subsequent semester upon recommendation from the Competency Review Team. Candidates repeating student teaching must re-apply, comply with all deadlines as outlined in the Professional Program for Teacher Certification handbook. If removal is the result of unethical conduct, criminal activity for which a candidate has been convicted, or extreme incompetence in performing requirements of the internship, the candidate may be denied a second opportunity.

Candidates must successfully complete the student teaching assignment to earn a passing grade in Student Teaching. Once a candidate has been removed from the student teaching placement, the OSCP will work with the candidate and university supervisor to determine all options available to the candidate.

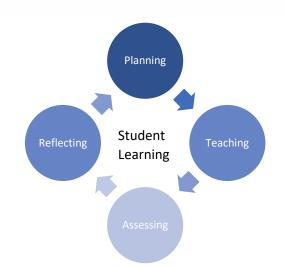
At any time during the above process, if a teacher candidate is unable to meet the expectations, the candidate may self-withdraw (see university calendar for specific dates.)

During the above process, the teacher candidate will not visit or contact student teaching sites or cooperating teachers once removed from the placement without express written permission of the program coordinator, department chair, and representative of the field site.

#### The Cycle of Reflective Teaching

#### Lesson Planning and Taskstream Requirement

Lesson planning is a skill and an art. It takes time and practice. Therefore, **teacher candidates are expected to appropriately plan every lesson** they teach. Lesson plans must be submitted to the cooperating teacher two days prior to implementation. This ensures enough time for the cooperating teacher to review the plans and provide feedback – and for the teacher candidate to make changes before teaching the lesson. *Failure to do so may result in a teacher candidate being removed from the placement.* 



Lesson plans must be kept in a binder or virtual folder.

University supervisors will review the lesson plans at the time of the observation. There is a section on the observation form for supervisors to indicate that they have reviewed the teacher candidate's lesson plans.

A CCSU lesson plan template is included on the next page of this handbook. Students in secondary and all level/K-12 placements may also be provided with a discipline-specific lesson plan format.

The teacher candidate must review all tests and instructional materials before they are administered. It is important that all materials are appropriately designed and error-free. The cooperating teacher may require that they review these materials several days prior to use.

With the guidance of the cooperating teacher and university supervisor, the teacher candidate should try as many different teaching strategies and models as possible. Such strategies include cooperative/collaborative learning, inquiry-based learning, problem-based learning, and flipped learning. The candidate should not rely solely on a direct instruction model. Available technology should be used to support learning. Remember that all videos and internet sites must be previewed before they are shown in class.

All components of the lesson plan on the next page(s) must be included in all teacher candidate lesson plans. This includes the Commentary on Planning Decisions questions.

Теа	Teacher Candidate Host Teacher						
Clas	Class and Period						
Date	Date						
Less	Lesson Title						
I. Central							
i. Central	rocus						
II. Standa	rds Addressed						
	ng Objective(s)						
1. 1.	ng Objective(s)						
2.							
3.							
IV. Acader	nic Language/Language Func	tion Objective(	s)				
<b>)/</b>		· · · · · · · · · · · · · · · · · · ·					
V. Assessr 1.	ments (note any relevant diff	erentiation)		Evaluative Criteria (	(note any relev	ant differentiation)	
2.							
3.							
VI. Key Vo	cabulary			<u> </u>			
VII. Lesson	Procedures/Learning Tasks a						
Times	Teacher Actions (include di	fferentiation)	Stud	dent Actions		Formative Assessments	
	Initiation						
	Lesson Development						
	Closure Closure						
IX. Lesson-Specific Materials         Teacher Materials       Student Materials         Teacher Materials       Targeted Materials (any specific							
Teacher Materials Student Mat		terials		materials rec	quired for differentiation, tion, or modification)		

26 | P a g e Materials may not be reproduced in any edited form. Users wishing to obtain permission to reprint or reproduce any materials appearing in this book may contact the CCSU Office of School ~ Community Partnerships.

#### **Commentary on Planning Decisions**

In answering these questions explain your thinking AND cite research to support your instructional decisions. These will typically be answered when you have planned the lesson but *before* it is implemented.

Why is it important that these students learn this content?

How does this lesson fit into the current sequence of instruction/unit?

Why are the learning tasks you have developed for this lesson appropriate for this particular content? (Use your knowledge of content AND of theory and research on teaching and learning.)

Why are the learning tasks for this lesson appropriate for these particular students?

What contextual factors were especially important in shaping your plan for this lesson?

How did these factors shape your planning? (Use your knowledge of theory and research on teaching and learning as well as your knowledge of your students.)

#### Resources

Cite Sources: Provide citations for the sources that you did not create (e.g., published texts, websites, materials from other educators.)

#### **Reflective Commentary on Lesson Implementation**

#### After implementing the lesson, answer these questions.

What patterns of learning were evident in the data from this lesson?

What worked and for whom? Why?

What didn't work and for whom? Why?

What are your instructional next steps based on the data from this plan?

As a beginning teacher, what are your next steps to build your teaching skills? (Set a couple, specific SMART objectives for yourself.)

#### PLANNING PROMPTS

IMPORTANT: This part of the document provides guidance to complete the lesson plan template. You do not need to submit it with your lesson plan for evaluation.

۱.	Central Focus
	What is the central focus for the content in this lesson?
II.	Content Standard(s)
	What standard(s) are most relevant to the learning goals?
	Learning Objective(s)
	What are the intended student learning outcomes for this lesson?
	What will students learn?
	Skills/procedures
	<ul> <li>Concepts and reasoning/problem solving/thinking/strategies</li> </ul>
	How will students show their learning?
	To what extent are students expected to perform to show mastery of the objective(s)? What are the standards for
	acceptable performance?
	Are there any accommodations or modifications that need to be reflected in the learning objectives or assessment
	strategies to be used?
IV.	Academic Language Objective
	What content specific terms (vocabulary) do students need to understand in order to attain the lesson objective?
	What specific way(s) will students need to use language (reading, writing, listening and/or speaking) to participate in
	learning tasks and demonstrate their learning for this lesson?
	What will students struggle with in terms of the language expectations of this lesson?
	How will you <b>support</b> students so they can understand and use the language associated with the language function
	and other demands in meeting the learning objectives of the lesson?
V.	Assessments
	What strategy will you use to evaluate student learning for each objective? (e.g. teacher question, observation, quiz
	question, exit slip.)
	Specifically define the assessment here. If it is an exit slip or an in-class practice example, what is the specific
	question/task you will assign?
	Do you need to differentiate any assessments? If so, how will you do that?
	Evaluative Criteria
	What are the standards for satisfactory performance for the objective as measured by this assessment?
	What must you see a student do to judge that they have met the objective and are ready to move forward?
	If you will set a different standard for some students, not that here.
VI.	Key Vocabulary
	List the new or previously learned content or academic terms that are essential for students to understand to succeed in
	this lesson.
	How will you ensure that students have the necessary understanding of these terms? Be sure that your attention to this
	is evident in the lesson plan's learning tasks and materials.

<i>Initiation</i> (This may also be called the "anticipatory set.")	VIII. Differentiation/Planned Support
How will you start the lesson to engage and motivate students in learning and set the purpose for learning? To activate relevant prior knowledge?	How will you organize the learning tasks to address students' individual and group needs and give all of them access to
	learning?
<ul> <li>How will you link the new content (skills and concepts) to students' prior academic earning and their personal/cultural and community assets? (See <u>UDL</u> <u>Guidelines</u>.)</li> <li>What will you do to engage students in developing understanding of the lesson objective(s)? (See <u>UDL Guidelines</u>.)</li> </ul>	How will you support students with gaps in the prior knowledge that is necessary to be successful in this lesson?

Materials may not be reproduced in any edited form. Users wishing to obtain permission to reprint or reproduce any materials appearing in this book may contact the CCSU Office of School ~ Community Partnerships.

How will you give students the opportunity to apply and practice what they have	Consider:
learned? (See <u>UDL Guidelines</u> .)	Whole class needs
How will you formatively assess student understanding as the lesson progresses?	Groups of students with similar needs
(See <u>UDL Guidelines</u> .)	Individual student needs
How will you provide feedback?	Accommodations and/or modifications
How do you need to allocate time within the lesson? What needs more time? (Use the minutes column to estimate the lesson timeline.)	needed
What will you say and do? What questions will you ask? What directions will you	Consider:
give? What examples will you use? In what order? Are these specifically	Strategies for responding to common
addressed in the plan?	errors and misunderstandings,
How will you direct students in transitions between activities?	developmental approximations,
What are your behavioral expectations regarding interactions? Regarding use of material? When and how will those initially be made clear?	misconceptions, partial understandings, and/or misunderstandings as the lesson
How will you reiterate and reinforce initial expectations?	begins and progresses.
What assignments will you make for independent work on homework?	
Have you addressed relevant classroom business like collecting, returning, and/or assigning homework? Attendance? Review? Foreshadowing?	Document the plans you have made for addressing individual needs by integrating those efforts in the relevant sections of the
Closure	lesson plan (lesson procedures, objectives,
How will you end the lesson and help students to analyze the relevancy of the lesson? And assess their own learning?	assessments, and/or materials).
IX. Lesson-Specific Materials	What targeted materials might you need to
List materials that you need to have ready for this specific lesson – not materials	address any individual or special student
that are always available in your classroom.	needs or modifications in this lesson? (one
What materials must a <b>teacher</b> have in hand to teach THIS lesson? (e.g. 15 copies of Frost's Stopping By Woods, 5 pieces of chart paper and markers, 18 exit	large print copy of a handout, laptop for john, etc.)
cards, tall chair from dept office, 12 pieces of pink paper)	
What specific materials to all <b>students</b> need to have available for this lesson? (A	
specific book or file? A dictionary? A purple editing pen? A stuffed animal from home?)	

#### TROUBLESHOOTING

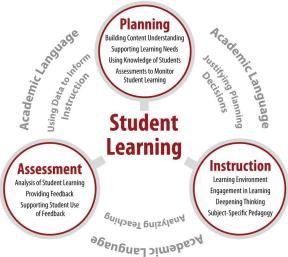
- What will students do in each phase of the lesson? Do their activities vary over the course of the lesson?
- Where might students struggle? How could you re-teach if you see that students are struggling?
- How could you move the lesson forward more quickly if students have grasped the material?
- How will you address students who finish more quickly/slowly than others?

#### edTPA Requirements

In accordance with Public Act: 23-159 (June 2023): Retroactive to July 1, 2022, edTPA shall be used as an accountability tool for teacher preparation programs, including Central Connecticut State University.

- Although edTPA will not be used to deny an institutionally recommended applicant issuance of a certificate, candidates must receive a final score and status on the preservice performance assessment from Pearson.
- At this time, CCSU will adhere to the edTPA 2022-23 score requirements for Connecticut educators.
- The edTPA results will be reported to the CSDE and will be included in the educator preparation program quality measures report (Public Act No.15-243).

Developed for educators by educators, edTPA is a performance-based, subject-specific assessment and support system used by education preparation providers (EPPs) across the country to emphasize, support, and measure the skills and knowledge that teacher candidates need from day one in the classroom. edTPA is subject-specific, with versions for 28 areas of instruction. All versions feature common architecture based on three tasks: Planning, Instruction, and Assessment.



The Connecticut State Department of Education has adopted the following edTPA cut scores for Spring 2024:

Certification Endorsement	Program	Passing/"Cut" Score
18-24	World Language (Secondary)	32
42	Art (K-12)	37
15	English (Secondary)	37
26	History/Social Studies (Secondary)	37
29	Mathematics (Secondary)	37
49	Music (K-12)	37
44	Physical Education (K-12)	37
30-34	Science (Secondary)	37
165	Special Education (K-12)	37
47	Technology Education (K-12)	37
111	TESOL (K-12)	37
13	Elementary Education	44

#### **Timeline for edTPA Completion**

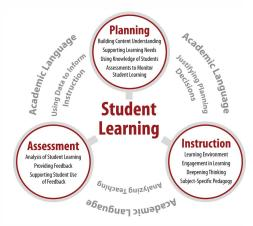
Below is a possible/suggested timeline for completing edTPA. The edTPA tasks are interrelated. Thus, completing the edTPA is not a linear process. For example, expect to adjust Task 1 and Task 2 while working on Task 3 to establish coherence across your submission.

edTPA for Elementary Education	All other edTPA submissions
Weeks 1 – 2: Task 1 and supporting logistical tasks	Weeks 1 – 2: Task 1 and supporting logistical tasks
Weeks 3 – 4: Task 2 teaching and video recording	Weeks 3 – 5: Task 2 teaching and video recording
Weeks 5 – 6: Complete Tasks 2 and 3	Weeks 6 – 8: Complete Tasks 2 and 3
Weeks 7 – 8: Elementary Mathematics Task 4*	Week 9: Finalize and submit edTPA to Pearson
Week 9: Finalize and submit edTPA to Pearson	
	Note that "All Levels/K-12" programs change to the
*Some students have found it effective to complete	second placement effective the beginning of Week 9.
Task 4 prior to Tasks 1, 2, and 3.	

## What does the edTPA process look like?

#### Task 1: Plan for Instruction and Assessment

- <u>Content Understandings:</u> Subject area, standards and focus, development of learning segment, instructional approach, what to include in lesson plans.
- <u>Knowledge of Students</u>: Information about students, describe class, how to support learning needs of students, references to research and theory
- <u>Supporting Academic Language Development:</u> Identify academic language demands of learning tasks, instructional supports to help students meet language demands
- <u>Planning Assessments:</u> Kinds of assessments to use; how to help students with specific needs demonstrate learning



31 | Page

#### Task 2: Instructing and Engaging Students in Learning

- <u>Video Recording:</u> Professional responsibilities for confidentiality, preparing for a quality recording, equipment and resources
- <u>Learning Environment</u>: Select clips that demonstrate respect, rapport, positive and supportive learning environment
- Engaging Students: Select clips that show active student engagement
- <u>Deepening Student Learning</u>: Evidence that you are deepening student understanding
- <u>Subject-Specific Pedagogy:</u> Show ability to apply discipline-specific instructional methods
- <u>Analyzing Teaching Effectiveness:</u> Specific changes to make next time and rationale for change

#### Task 3: Assessing Student Learning

- <u>Analyzing Student Learning</u>: Select work to analyze, identify evaluation criteria, select work samples, determine detail level of whole-class analysis
- <u>Feedback:</u> Determine types of student feedback and how students will interact with feedback
- <u>Analyzing Students' Academic Language Understanding and Use:</u> Evidence of such understanding and interpretation of evidence
- <u>Use of Assessment to Inform Instruction</u>: Next steps for teaching and how assessment data influenced these decisions

#### Task 4: Assessing Students' Mathematics Learning (Elementary Education Candidates ONLY)

- <u>Plan for Instruction and Assessment:</u> Identify and describe class and contextual information, learning segment and central focus
- <u>Analyze Student Work:</u> Develop and administer a formative assessment, analyze work for classroom trends, analyze work for individual errors, confusions, and partial understandings
- <u>Re-engage Students in Learning Mathematics:</u> Plan, implement, and evaluate reengagement lesson
- <u>Analysis and Use of Evidence to Reflect on Teaching</u>: Identify/describe patterns of student learning, analyze individual student work to identify reengagement focus, evaluate results of reengagement lesson

#### Video Recording

Prior to recording classroom instruction, teacher candidates must have appropriate permission from the parents/guardians of your students and from the adjusts who appear in the video recording. A sample request for permission to record is located in the Student Teacher Handbook. The video may not be used for any purpose outside the parameters of the release form that is used. The video will not contain the candidate's name, the names of the cooperating teacher, school or district, or the last names o the students. An additional release form sample can be found at this link: <a href="https://www.edtpa.com/Content/Docs/SampleReleaseForm.pdf">https://www.edtpa.com/Content/Docs/SampleReleaseForm.pdf</a>.

#### Acceptable Forms of Candidate Support within the edTPA Process

To ensure that the edTPA submission truly reflects the competency of the teacher candidate, there are strict guidelines regarding the support that can be provided to teacher candidates. As the cooperating teacher, you may support your candidate in the following ways:

- Provide candidates with access to handbooks and other explanatory materials about edTPA. This includes expectations for candidate performance on the edTPA.
- Explain edTPA tasks and scoring rubrics and guide discussions about them.
- Provide/discuss support documents (see edTPA Resources, below.)
- Discuss samples of previously completed edTPA portfolio materials (with permission.)
- Engage candidates in formative experiences aligned with the edTPA.
- Use edTPA rubrics or rubric language to evaluate and debrief observations made by cooperating teachers as part of the clinical supervision proves.
- Ask probing questions about a candidate's draft edTPA responses or video recordings without providing direct edits or specific answers.
- Arrange for technical assistance for edTPA video recording.

#### Unacceptable Forms of Candidate Support within the edTPA Process

The following supports are NOT acceptable:

- Edit a candidate's official materials prior to submission.
- Offer critiques of candidate responsive that provide specific, alternate responses.
- Instructing candidates on which video clips to submit.
- Upload edTPA response on any social media websites.

#### edTPA Resources

- edTPA Support Guide (Making Good Choices)
- edTPA Guidelines for Acceptable Candidate Support
- edTPA Website
- <u>Connecticut State Department of Education Website</u> (edTPA)

32 | Page

#### **Ongoing Activities**

In addition to the responsibilities on the Takeover Planning Sheet and the edTPA, the teacher candidate should perform the following:

- Attend Planning and Placement Team (PPT) meetings, professional development workshops, parent-teacher conferences, and faculty and team meetings.
- Record video of your lessons regularly. Be sure to follow the school's policy for videotaping.
- Reflect regularly. This should be done verbally and in writing.
- *Keep all lesson plans in a (physical or virtual) binder.* This should be accessible at all times for review by university faculty, the building principal, department coordinator, cooperating teacher, etc.
- All lesson plans must be turned into your cooperating teacher two days in advance. Failure to do so will result in not teaching the lesson.

#### **APPENDIX 1: Student Teaching Takeover Planning Sheet**

The teacher candidate can use this sheet to track their teaching, planning, and preparation responsibilities for each week. A blank copy of this organizer can be in Appendix 3. **The cooperating teacher must approve all lesson plans at least 2 days PRIOR to their implementation.** The information in the organizer below is to be used as a guide. Takeover depends upon the readiness of the individual teacher candidate. If there are any questions, please contact the OSCP or your university supervisor.

Week	Respo	onsibility	Preparation		
	Elementary	Secondary	Elementary	Secondary	
1	<ul> <li>Observe students. Learn names, learning styles, interests.</li> <li>Assist individual students.</li> <li>Observe other classroom teachers.</li> <li>Observe classroom routines.</li> <li>Learn school policy and procedures.</li> <li>Assist with clerical routines.</li> <li>Research the curriculum.</li> <li>Meet building personnel.</li> </ul>	<ul> <li>Observe students. Learn names, learning styles, interests.</li> <li>Assist individual students.</li> <li>Observe other classroom teachers in the discipline.</li> <li>Observe classroom routines.</li> <li>Learn school policy and procedures.</li> <li>Assist with clerical routines.</li> <li>Research the curriculum for which you are responsible.</li> <li>Post work and assignments</li> <li>Meet building personnel.</li> </ul>	<ul> <li>Correct and assess student work.</li> <li>Plan a bulletin board</li> <li>Walk students to and from specials.</li> <li>Conduct morning and closing routines.</li> <li>Become familiar with grading practices.</li> <li>Create/update a data collection binder.</li> </ul>	<ul> <li>Get ready to take over one period.</li> <li>Assist in administering assessments.</li> <li>Check student work.</li> <li>Continue to work with individual students as needed.</li> <li>Prepare grade book or become familiar with existing grading practices.</li> </ul>	
2	<ul> <li>Correct and provide feedback on student work; record data.</li> <li>Conduct morning and closing routines.</li> <li>Walk students to and from specials and lunch.</li> <li>Assist with duties such as lunch, recess, and/or bus.</li> <li>Assist with read- aloud.</li> <li>Continue assisting individual students; teach small groups.</li> </ul>	<ul> <li>Teach one period.</li> <li>Check students work.</li> <li>Correct and provide feedback on student work.</li> <li>Continue to post student work.</li> <li>Continue to assist with clerical routines.</li> </ul>	<ul> <li>Plan to teach one lesson per day. Discuss topic/content area with cooperating teacher.</li> <li>Continue responsibilities from Week 2.</li> </ul>	<ul> <li>Teach one period. IF the same content, begin to take over another section.</li> <li>Continue responsibilities from Week 2.</li> </ul>	
3	<ul> <li>Continue Week 1 and Week 2 activities.</li> <li>Teach one lesson per day.</li> </ul>	- Teach one period. If same content area, begin teaching second period.	<ul> <li>With the cooperating teacher, choose a new content area to begin planning.</li> <li>Plan video recording.</li> </ul>	<ul> <li>Begin planning for new prep.</li> <li>If appropriate, begin another period of the same content area.</li> <li>Continue responsibilities from Week 3.</li> </ul>	
4	<ul> <li>Teach 1 or 2 lessons per day.</li> <li>Continue with previous responsibilities and routines.</li> </ul>	<ul> <li>Teach 2 periods of the same content.</li> <li>Continue with previous responsibilities and routines.</li> </ul>	<ul> <li>Video record lesson for self-reflection.</li> <li>Begin preparing for new content area to be taken over.</li> </ul>	<ul> <li>Begin preparing for new content to be taken over.</li> <li>Continue responsibilities from Week 4.</li> </ul>	

**34** | Page

Materials may not be reproduced in any edited form. Users wishing to obtain permission to reprint or reproduce any materials appearing in this book may contact the CCSU Office of School ~ Community Partnerships.

Week	Responsibility		Preparation	
	Elementary	Secondary	Elementary	Secondary
5	<ul> <li>Teach 2 or 3 lessons per day.</li> <li>Continue with previous responsibilities and routines.</li> </ul>	<ul> <li>Teach 2 periods of the same content.</li> <li>Begin teaching one period of a new content area.</li> <li>Continue with previous responsibilities and routines.</li> </ul>	<ul> <li>Continue previous work and responsibilities.</li> <li>Prepare for new content teaching responsibility.</li> </ul>	<ul> <li>Continue with previous responsibilities.</li> <li>Begin prep for new content teaching responsibility.</li> </ul>
6	<ul> <li>Continue previous responsibilities and routines.</li> <li>Teach 3 or 4 lessons daily.</li> </ul>	<ul> <li>Teach new period.</li> <li>Continue with previous week's teaching load.</li> <li>Continue with previous responsibilities and routines.</li> </ul>	<ul> <li>Begin preparing for new content area to be taken over.</li> <li>Continue previous responsibilities and routines.</li> </ul>	<ul> <li>Continue with previous responsibilities.</li> <li>Begin prep for new content teaching responsibility.</li> </ul>
7	<ul> <li>Teach new content area (about 4 lessons per day.)</li> <li>Continue with all previous responsibilities.</li> </ul>	<ul> <li>Add additional courses not yet taught.</li> <li>Continue with all previous responsibilities.</li> </ul>	<ul> <li>Set up midterm evaluation conference (Week 8) with supervisor.</li> <li>Plan take-over of additional content areas not yet taught.</li> </ul>	<ul> <li>Set up midterm evaluation conference (Week 8) with supervisor.</li> <li>Plan transition of other periods and preps not previously assumed.</li> </ul>
8	<ul> <li>Participate in midterm evaluation conference.</li> <li>Continue with previous responsibilities and routines.</li> </ul>	<ul> <li>Participate in midterm evaluation conference.</li> <li>Continue with previous responsibilities and routines.</li> </ul>	- Full-time teaching	- Full-time teaching
9	- Full-time teaching	- Full-time teaching	- Full-time teaching	- Full-time teaching
10	- Full-time teaching	- Full-time teaching	- Full-time teaching	- Full-time teaching
11	- Full-time teaching	- Full-time teaching	- Full-time teaching	- Full-time teaching
12	<ul> <li>Full-time teaching</li> <li>Fill out 12-week goal setting form.</li> </ul>	- Full-time teaching	<ul> <li>Classroom teacher gradually takes back teaching responsibilities.</li> </ul>	<ul> <li>Classroom teacher gradually takes back teaching responsibilities.</li> </ul>

During Weeks 13 – 16, a plan should be made for the classroom teacher to gradually take back teaching responsibilities. A final evaluation conference should be scheduled during the last week(s) of student teaching.



the CCSU Office of School ~ Community Partnerships.

35 | Page Materials may not be reproduced in any edited form. Users wishing to obtain permission to reprint or reproduce any materials appearing in this book may contact

Week	Responsibility	Preparation
1	<ul> <li>Observe students. Learn names, learning styles, interests.</li> <li>Assist individual students.</li> <li>Observe other classroom teachers.</li> <li>Observe classroom routines.</li> <li>Learn school policy and procedures.</li> <li>Assist with clerical routines.</li> <li>Research the curriculum. Collect required instructional materials.</li> <li>Discuss cooperating teacher's expectations for grading, recording grades, and providing feedback to students.</li> </ul>	<ul> <li>First takeover class/grade level including lesson plans and materials needed.</li> <li>Score and provide comments on student work.</li> <li>Assist with grade entry.</li> <li>Assist with clerical routines.</li> <li>Continued work with individual students.</li> <li>Continued work with clerical routines.</li> <li>Assisting with all duties.</li> </ul>
2	<ul> <li>Teaching of a specific class/grade level.</li> <li>Conducting routines (attendance, collecting materials)</li> <li>Assist with all duties.</li> <li>Work with individual students.</li> </ul>	<ul> <li>Takeover of one additional grade level/class including lesson plans and instructional materials.</li> <li>Continue responsibilities from Week 2.</li> </ul>
3	<ul> <li>Teaching of two classes/grade levels.</li> <li>Ongoing daily responsibilities.</li> </ul>	<ul> <li>Takeover of one additional grade level/class including lesson plans and instructional materials (total of 3 grades/classes).</li> <li>Continue responsibilities from previous week.</li> <li>Set up mid-term evaluation with cooperating teacher, supervisor, and teacher candidate.</li> </ul>
4 Mid-Term Evaluation Done This Week	<ul> <li>Teaching of three classes/grade levels.</li> <li>Ongoing daily responsibilities.</li> </ul>	<ul> <li>Takeover of one additional grade level/class including lesson plans and instructional materials (total of 4 grades/classes).</li> <li>Continue responsibilities from previous week.</li> </ul>
5	<ul> <li>Teaching of four classes/grade levels.</li> <li>Ongoing daily responsibilities.</li> </ul>	<ul> <li>Takeover of one additional grade level/class including lesson plans and instructional materials (total of 5 grades/classes).</li> <li>Continue responsibilities from previous week.</li> </ul>
6	<ul> <li>Full takeover of teaching load.</li> <li>Ongoing daily responsibilities.</li> </ul>	<ul> <li>Continued lesson preparations including all materials and instructional materials.</li> <li>Continued responsibilities from previous week.</li> </ul>
7	<ul> <li>Full takeover of teaching load.</li> <li>Ongoing daily responsibilities.</li> </ul>	<ul> <li>Continued lesson preparations including all materials and instructional materials.</li> <li>Continued responsibilities from previous week.</li> <li>Set up final evaluation meeting with cooperating teacher, supervisor, and teacher candidate.</li> </ul>
8 Final Evaluation Done This Week	<ul> <li>Finish up units of teaching and return classes to the cooperating teacher.</li> </ul>	<ul> <li>Return all borrowed materials.</li> <li>Clean up and organize workspace.</li> <li>Enter final grades and/or return corrected work.</li> <li>Debrief with cooperating teacher regarding lessons for upcoming week if unites are not completed.</li> </ul>

#### Sample Takeover Planning Sheet – K-12 Disciplines (8 weeks)

Week	Responsibility	Preparation
1		
2		
3		
4		
5		
6		
7		
8		

37 | Page

Week	Responsibility	Preparation
9		
10		
11		
12		
13		
14		
15		
16		

# **APPENDIX 3: Student Teaching Evaluation Generic**

	Below Standard	Developing	Proficient	Score/Level	
1. Rapport and positive social interactions [ESSENTIAL ITEM]	Interactions between teacher and students are negative or disrespectful and/or the teacher does not promote positive social interactions among students.	Interactions between teacher and students are generally positive and respectful and/or the teacher inconsistently makes attempts to promote positive social interactions among students.	Interactions between teacher and students are consistently positive and respectful and the teacher regularly promotes positive social interactions among students.		
	Standards         CT- Connecticut Common Core of Teaching (2014)         Domain: 1: Classroom Environment, Student Engagement and Commitment to Learning - Teachers promote student engagement, independence and interdependence in learning and facilitate a positive learning community by:         Indicator: 1a. Creating a positive learning environment that is responsive to and respectful of the learning needs of all students.         USA- CAEP Accreditation Standards (2015)         Area: Standard 1: CONTENT AND PEDAGOGICAL KNOWLEDGE         Standard: Candidate Knowledge, Skills, and Professional Dispositions         Indicator:         1.1 Candidates demonstrate an understanding of the 10 InTASC standards at the appropriate progression level(s)4 in the following categories: the learner and learning; content; instructional practice; and professional responsibility.         USA- InTASC Model Core Teaching Standards (2011)         Standard: Standard #3: Learning Environments. The teacher works with learners to create environments that support individual and collaborative learning, encouraging positive social interaction, active engagement in learning, and self motivation.         Performance:         3(c) The teacher collaborates with learners and colleagues to develop shared values and expectations for respectful interactions, rigorous academic discussions, and individual and group responsibility for quality work.				
2. Respect for student diversity [ESSENTIAL	Does not establish a learning environment that is respectful of students' cultural, social and/or developmental differences and/or the teacher does not address disrespectful behavior.	Establishes a learning environment that is inconsistently respectful of students' cultural, social and/or developmental differences.	Maintains a learning environment that is consistently respectful of all students' cultural, social and/or developmental differences.		
ITEM]	<ul> <li>interdependence in learning and facilitate a Indicator: 1a. Creating a positive learning e USA- CAEP Accreditation Standards (201 Area: Standard 1: CONTENT AND PEDAG Standard: Candidate Knowledge, Skills, an Indicator:</li> <li>1.1 Candidates demonstrate an understand and learning; content; instructional practice; USA- InTASC Model Core Teaching Stan Standard: Standard #3: Learning Environm encouraging positive social interaction, active Performance:</li> </ul>	nt Engagement and Commitment to Learning - Te positive learning community by: nvironment that is responsive to and respectful of (5) OGICAL KNOWLEDGE d Professional Dispositions ing of the 10 InTASC standards at the appropriat and professional responsibility. dards (2011) ents. The teacher works with learners to create e ve engagement in learning, and self motivation.	eachers promote student engagement, independence and f the learning needs of all students. e progression level(s)4 in the following categories: the learner environments that support individual and collaborative learning, or and responsiveness to the cultural backgrounds and differing		
	,			39	

Created with

2

watermark

	Below Standard	Developing	Proficient	Score/Level
3. Environment supportive of intellectual risk-	Creates a learning environment that discourages students from taking intellectual risks.	Creates a learning environment in which some students are willing to take intellectual risks.	Creates a learning environment in which most students are willing to take intellectual risks.	
taking	interdependence in learning and facilitate a positive Indicator: 1a. Creating a positive learning environ USA- CAEP Accreditation Standards (2015) Area: Standard 1: CONTENT AND PEDAGOGIC/ Standard: Candidate Knowledge, Skills, and Profer Indicator: 1.1 Candidates demonstrate an understanding of learning; content; instructional practice; and profer USA- InTASC Model Core Teaching Standards Standard: Standard #3: Learning Environments. encouraging positive social interaction, active eng Performance:	agement and Commitment to Learning - Teachers prove learning community by: ment that is responsive to and respectful of the learning AL KNOWLEDGE essional Dispositions the 10 InTASC standards at the appropriate progressic ssional responsibility. (2011) The teacher works with learners to create environments	g needs of all students. on level(s)4 in the following categories: the learner and s that support individual and collaborative learning,	
4. High expectations for student learning	Establishes low expectations for student learning.	Establishes expectations for learning for some, but not all students; OR is inconsistent in communicating high expectations for student learning.	Establishes and consistently reinforces high expectations for learning for all students.	
[ESSENTIAL ITEM]	<ul> <li>interdependence in learning and facilitate a positive learning environed usA-CAEP Accreditation Standards (2015)</li> <li>Area: Standard 1: CONTENT AND PEDAGOGIC/Standard: Candidate Knowledge, Skills, and Profee Indicator:</li> <li>1.1 Candidates demonstrate an understanding of learning; content; instructional practice; and profee USA-InTASC Model Core Teaching Standards Standard: Standard #3: Learning Environments.</li> </ul>	agement and Commitment to Learning - Teachers prove learning community by: ment that is responsive to and respectful of the learning AL KNOWLEDGE essional Dispositions the 10 InTASC standards at the appropriate progressic ssional responsibility. (2011) The teacher works with learners to create environments lagement in learning, and self motivation.	g needs of all students. on level(s)4 in the following categories: the learner and s that support individual and collaborative learning,	
5. Communicating, reinforcing, and maintaining appropriate	Demonstrates little or no evidence that standards of behavior have been established; and/or minimally enforces expectations (e.g., rules and consequences) resulting in interference with student learning.	Establishes standards of behavior but inconsistently enforces expectations, resulting in some interference with student learning.	Establishes high standards of behavior, which are consistently reinforced, resulting in little or no interference with student learning.	

	Below Standard	Developing	Proficient	Score/Level
standards of behavior	Standards         CT- Connecticut Common Core of Teaching (2014)         Domain: 1: Classroom Environment, Student Engagement and Commitment to Learning - Teachers promote student engagement, independence and interdependence in learning and facilitate a positive learning community by:         Indicator: 1b. Promoting developmentally appropriate standards of behavior that support a productive learning environment for all students.         USA- CAEP Accreditation Standards (2015)         Area: Standard 1: CONTENT AND PEDAGOGICAL KNOWLEDGE         Standard: Candidate Knowledge, Skills, and Professional Dispositions         Indicator:         1.1 Candidates demonstrate an understanding of the 10 InTASC standards at the appropriate progression level(s)4 in the following categories: the learner and learning; content; instructional practice; and professional responsibility.         USA- InTASC Model Core Teaching Standards (2011)         Standard: Standard #3: Learning Environments. The teacher works with learners to create environments that support individual and collaborative learning, encouraging positive social interaction, active engagement in learning, and self motivation.         Performance:         3(a) The teacher collaborates with learners, families, and colleagues to build a safe, positive learning climate of openness, mutual respect, support, and inquiry.			
6. Promoting social competence and responsible behavior	moting competence sponsible behavior. Inconsistently teaches, models, and/or reinforces social skills; does not routinely provide students with opportunities to self- provide students with opportunities to self- regulate ar			
	interdependence in learning and facilitate a p Indicator: 1b. Promoting developmentally ap USA- CAEP Accreditation Standards (2015 Area: Standard 1: CONTENT AND PEDAGC Standard: Candidate Knowledge, Skills, and Indicator: 1.1 Candidates demonstrate an understandir and learning; content; instructional practice; a USA- InTASC Model Core Teaching Standa Standard: Standard #3: Learning Environme encouraging positive social interaction, active Performance:	Engagement and Commitment to Learning - Teacher positive learning community by: propriate standards of behavior that support a product of GICAL KNOWLEDGE Professional Dispositions and of the 10 InTASC standards at the appropriate prog and professional responsibility. ards (2011)	tive learning environment for all students. gression level(s)4 in the following categories: the learner ments that support individual and collaborative learning,	
	discussions, and individual and group respor	sibility for quality work.		
7. Routines and transitions appropriate to needs of students	Does not establish or ineffectively establishes routines and transitions, resulting in significant loss of instructional time.	Inconsistently establishes routines and transitions, resulting in some loss of instructional time.	Establishes routines and transitions resulting in maximized instructional time.	
[ESSENTIAL ITEM]	Standards CT- Connecticut Common Core of Teachin Domain: 1: Classroom Environment, Studen interdependence in learning and facilitate a p	Engagement and Commitment to Learning - Teacher	rs promote student engagement, independence and	11   D.o.

**41 |** Page

	Below Standard	Developing	Proficient	Score/Level
	encouraging positive social interaction, active enga Essential Knowledge:	L KNOWLEDGE ssional Dispositions ne 10 InTASC standards at the appropriate progress ofessional responsibility. 2011) he teacher works with learners to create environmer	nts that support individual and collaborative learning,	
8. Content of lesson plan is aligned with standards	Plans content that is misaligned with or does not address the Common Core State Standards and/or other appropriate Connecticut content standards.	Plans content that partially addresses Common Core State Standards and/or other appropriate Connecticut content standards.	Plans content that directly addresses Common Core State Standards and/or other appropriate Connecticut content standards.	
[ESSENTIAL ITEM]	about the world at large by: Indicator: 2a. Planning of instructional content that challenge for all students. USA- CAEP Accreditation Standards (2015) Area: Standard 1: CONTENT AND PEDAGOGICA Standard: Candidate Knowledge, Skills, and Profe- Indicator: 1.1 Candidates demonstrate an understanding of th and learning; content; instructional practice; and pr USA- InTASC Model Core Teaching Standards ( Standard: Standard #7: Planning for Instruction. T upon knowledge of content areas, curriculum, cross Performance:	s plan instruction to engage students in rigorous and t is aligned with standards, builds on students' prior L KNOWLEDGE ssional Dispositions ne 10 InTASC standards at the appropriate progress ofessional responsibility.	knowledge and provides for appropriate level of sion level(s)4 in the following categories: the learner dent in meeting rigorous learning goals by drawing edge of learners and the community context.	
9. Content of lesson appropriate to	Does not appropriately sequence content of the lesson plan.	Partially aligns content of the lesson plan within the sequence of lessons and inconsistently supports an appropriate level of challenge	Aligns content of the lesson plan within the sequence of lessons and supports an appropriate level of challenge.	
sequence of lessons and appropriate level of challenge [ESSENTIAL ITEM]	Standards CT- Connecticut Common Core of Teaching (20 Domain: 2: Planning for Active Learning - Teacher about the world at large by: Indicator: 2a. Planning of instructional content that challenge for all students. USA- CAEP Accreditation Standards (2015)	s plan instruction to engage students in rigorous and		

_	Below Standard	Developing	Proficient	Score/Level
	and learning; content; instructional practice; and USA- InTASC Model Core Teaching Standard Standard: Standard #7: Planning for Instruction upon knowledge of content areas, curriculum, cre Performance:	ofessional Dispositions f the 10 InTASC standards at the appropriate progres professional responsibility.	Ident in meeting rigorous learning goals by drawing ledge of learners and the community context.	
10. Use of data to determine prior knowledge and differentiation	Uses general curriculum goals to plan common instruction and learning tasks without consideration of data, students' prior knowledge or different learning needs.	Uses appropriate, whole class data to plan instruction with limited attention to prior knowledge and skills of individual students.	Uses multiple sources of appropriate data to determine individual students' prior knowledge and skills to plan targeted, purposeful instruction that advances the learning of students.	
based on students' learning needs	about the world at large by: Indicator: 2a. Planning of instructional content to challenge for all students. USA- CAEP Accreditation Standards (2015) Area: Standard 1: CONTENT AND PEDAGOGIC Standard: Candidate Knowledge, Skills, and Proc Indicator: 1.1 Candidates demonstrate an understanding of and learning; content; instructional practice; and USA- InTASC Model Core Teaching Standard Standard: Standard #7: Planning for Instruction upon knowledge of content areas, curriculum, cre Performance:	hers plan instruction to engage students in rigorous an hat is aligned with standards, builds on students' prior CAL KNOWLEDGE ofessional Dispositions f the 10 InTASC standards at the appropriate progres professional responsibility.	knowledge and provides for appropriate level of sion level(s)4 in the following categories: the learner ident in meeting rigorous learning goals by drawing ledge of learners and the community context.	
11. Literacy strategies	Plans instruction that includes few opportunities for students to develop literacy skills or academic vocabulary.	Plans instruction that includes some opportunities for students to develop literacy skills or academic vocabulary in isolation.	Plans instruction that integrates literacy strategies and academic vocabulary.	
[ESSENTIAL ITEM]	about the world at large by:	ners plan instruction to engage students in rigorous an hat is aligned with standards, builds on students' prior CAL KNOWLEDGE	<b>0</b>	

	Below Standard	Developing	Proficient	Score/Level
	learning; content; instructional practice; and profe USA- InTASC Model Core Teaching Standards Standard: Standard #7: Planning for Instruction. upon knowledge of content areas, curriculum, cro Performance:	essional responsibility.	dge of learners and the community context.	
12. Strategies, tasks, and questions cognitively engage students	Plans instructional tasks that limit opportunities for students' cognitive engagement.	Plans primarily teacher-directed instructional strategies, tasks and questions that provide some opportunities for students' cognitive engagement.	Plans instructional strategies, tasks and questions that promote student cognitive engagement through problem-solving, critical or creative thinking, discourse or inquiry- based learning and application to other situations.	
[ESSENTIAL ITEM]	about the world at large by: Indicator: 2b. Planning instruction to cognitively of USA- CAEP Accreditation Standards (2015) Area: Standard 1: CONTENT AND PEDAGOGIC Standard: Candidate Knowledge, Skills, and Prof Indicator: 1.1 Candidates demonstrate an understanding of learning; content; instructional practice; and profe USA- InTASC Model Core Teaching Standards Standard: Standard #8: Instructional Strategies T deep understanding of content areas and their co Essential Knowledge:	ers plan instruction to engage students in rigorous and engage students in the content. AL KNOWLEDGE fessional Dispositions the 10 InTASC standards at the appropriate progressi essional responsibility. (2011) The teacher understands and uses a variety of instruction onnections, and to build skills to apply knowledge in me esses associated with various kinds of learning (e.g., cri-	on level(s)4 in the following categories: the learner and onal strategies to encourage learners to develop aningful ways.	
13. Instructional resources and flexible groupings support cognitive engagement and	Selects or designs resources and/or groupings that do not cognitively engage students or support new learning.	Selects or designs resources and/or groupings that minimally engage students cognitively and minimally support new learning.	Selects or designs resources and/or flexible groupings that cognitively engage students in real world, global and/or career connections that support new learning.	
new learning	Standards CT- Connecticut Common Core of Teaching (2 Domain: 2: Planning for Active Learning - Teach about the world at large by: Indicator: 2b. Planning instruction to cognitively e USA- CAEP Accreditation Standards (2015) Area: Standard 1: CONTENT AND PEDAGOGIC Standard: Candidate Knowledge, Skills, and Prof	ers plan instruction to engage students in rigorous and engage students in the content. AL KNOWLEDGE	relevant learning and to promote their curiosity	

	Below Standard	Developing	Proficient	Score/Level
	and learning; content; instructional practice; USA-InTASC Model Core Teaching Stand Standard: Standard #8: Instructional Strateg deep understanding of content areas and the Performance:		uctional strategies to encourage learners to develop meaningful ways.	
14. Criteria for student success	Does not plan criteria for student success and/or does not plan opportunities for students to self- assess.	Plans general criteria for student success and/or plans some opportunities for students to self- assess.	Plans specific criteria for student success and plans opportunities for students to self-assess using the criteria.	
	about the world at large by: Indicator: 2c. Selecting appropriate assessm USA- CAEP Accreditation Standards (2019 Area: Standard 1: CONTENT AND PEDAGC Standard: Candidate Knowledge, Skills, and Indicator: 1.1 Candidates demonstrate an understandir and learning; content; instructional practice; USA- InTASC Model Core Teaching Stand Standard: Standard #6: Assessment. The te learner progress, and to guide the teacher's Performance:	eachers plan instruction to engage students in rigorous a nent strategies to monitor student progress. DGICAL KNOWLEDGE Professional Dispositions ng of the 10 InTASC standards at the appropriate progre and professional responsibility. ards (2011) acher understands and uses multiple methods of assess and learner's decision making.		
15. Ongoing assessment of student learning	Plans assessment strategies that are limited or not aligned to intended instructional outcomes.	Plans assessment strategies that are partially aligned to intended instructional outcomes OR strategies that elicit only minimal evidence of student learning.	Plans assessment strategies to elicit specific evidence of student learning of intended instructional outcomes at critical points throughout the lesson.	
[ESSENTIAL ITEM]	about the world at large by: Indicator: 2c. Selecting appropriate assessm USA- CAEP Accreditation Standards (2018 Area: Standard 1: CONTENT AND PEDAGC Standard: Candidate Knowledge, Skills, and Indicator: 1.1 Candidates demonstrate an understandir and learning; content; instructional practice; USA- InTASC Model Core Teaching Stand	acchers plan instruction to engage students in rigorous a nent strategies to monitor student progress. DGICAL KNOWLEDGE Professional Dispositions ng of the 10 InTASC standards at the appropriate progres and professional responsibility. ards (2011)		
	learner progress, and to guide the teacher's		Sment to engage learners in their own growth, to monitor	

Below Standard	Developing	Proficient	Score/Level
<b>Performance:</b> 6(a) The teacher balances the use of formative a	and summative assessment as appropriate to sup	pport, verify, and document learning.	
Does not clearly communicate learning expectations to students.	Communicates learning expectations to students and sets a general purpose for instruction, which may require further clarification.	Clearly communicates learning expectations to students and sets a specific purpose for instruction and helps students to see how the learning is aligned with Common Core State Standards and/or other appropriate Connecticut content standards.	
Domain: 3: Instruction for Active Learning - Teacuriosity about the world at large by:         Indicator: 3a. Implementing instructional conter         USA- CAEP Accreditation Standards (2015)         Area: Standard 1: CONTENT AND PEDAGOGI         Standard: Candidate Knowledge, Skills, and Pr         Indicator:         1.1 Candidates demonstrate an understanding of and learning; content; instructional practice; and         USA- InTASC Model Core Teaching Standard:         Standard: Standard #7: Planning for Instruction         upon knowledge of content areas, curriculum, c         Performance:         7(b) The teacher plans how to achieve each stu	Achers implement instruction to engage students Int for learning. ICAL KNOWLEDGE rofessional Dispositions of the 10 InTASC standards at the appropriate pr d professional responsibility. <b>ds (2011)</b> n. The teacher plans instruction that supports ever ross-disciplinary skills, and pedagogy, as well as ident's learning goals, choosing appropriate strate	rogression level(s)4 in the following categories: the learner ery student in meeting rigorous learning goals by drawing knowledge of learners and the community context.	
Makes multiple content errors.	Makes minor content errors.	Teacher makes no content errors.	
Domain: 3: Instruction for Active Learning - Teal         curiosity about the world at large by:         Indicator: 3a. Implementing instructional conter         USA- CAEP Accreditation Standards (2015)         Area: Standard 1: CONTENT AND PEDAGOGI         Standard: Candidate Knowledge, Skills, and Pr         Indicator:         1.1 Candidates demonstrate an understanding of and learning; content; instructional practice; and USA- InTASC Model Core Teaching Standard:         Standard: Standard #4: Content Knowledge.	Achers implement instruction to engage students int for learning. ICAL KNOWLEDGE rofessional Dispositions of the 10 InTASC standards at the appropriate pr d professional responsibility. ds (2011) The teacher understands the central concepts, t	rogression level(s)4 in the following categories: the learner tools of inquiry, and structures of the discipline(s) their	
	Performance:       6(a) The teacher balances the use of formative a         Does not clearly communicate learning expectations to students.         Standards         CT- Connecticut Common Core of Teaching Domain: 3: Instruction for Active Learning - Teacuriosity about the world at large by:         Indicator: 3a. Implementing instructional content USA- CAEP Accreditation Standards (2015) Area: Standard 1: CONTENT AND PEDAGOGI Standard: Candidate Knowledge, Skills, and Prindicator:         1.1 Candidates demonstrate an understanding and learning; content; instructional practice; and USA-InTASC Model Core Teaching Standard: Standard #7: Planning for Instruction upon knowledge of content areas, curriculum, coreformance:         7(b) The teacher plans how to achieve each stute to differentiate instruction for individuals and grading and learning: 3: Instruction for Active Learning - Teacuriosity about the world at large by:         Indicator:       3. Implementing instructional content uses and use of the world at large by:         Makes multiple content errors.       Standards         CT- Connecticut Common Core of Teaching Domain: 3: Instruction for Active Learning - Teacuriosity about the world at large by:         Indicator:       3. Implementing instructional content USA-CAEP Accreditation Standards (2015)         Area: Standard 1: CONTENT AND PEDAGOGI Standard: Candidate Knowledge, Skills, and Prindicator:         1.1 Candidates demonstrate an understanding and learning; content; instructional practice; and USA-InTASC Model Core Teaching Standard: Candidate Knowledge, Skills, and Prindicator:	Performance: 6(a) The teacher balances the use of formative and summative assessment as appropriate to su         Does not clearly communicate learning expectations to students.       Communicates learning expectations to students and sets a general purpose for instruction, which may require further clarification.         Standards       CT- Connecticut Common Core of Teaching (2014) Domain: 3: Instruction for Active Learning - Teachers implement instruction to engage students curiosity about the world at large by: Indicator: 3a. Implementing instructional content for learning. USA- CAEP Accreditation Standards (2015) Area: Standard 1: CONTENT AND PEDAGOGICAL KNOWLEDGE Standard: Candidate Knowledge, Skills, and Professional Dispositions Indicator:         1.1 Candidates demonstrate an understanding of the 10 InTASC standards at the appropriate p and learning: content, instructional practice; and professional responsibility. USA- InTASC Model Core Teaching Standards (2011) Standard: Standard #7: Planning for Instruction. The teacher plans instruction that supports ev upon knowledge of content areas, curriculum, cross-disciplinary skills, and pedagogy, as well as Performance: 7(b) The teacher plans how to achieve each student's learning goals, choosing appropriate strat to differentiate instruction for individuals and groups of learners.         Makes multiple content errors.       Makes minor content errors.         Standards C1- Connecticut Common Core of Teaching (2014) Domain: 3: Instruction for Active Learning - Teachers implement instruction to engage students curiosity about the world at large by: Indicator: 3a. Implementing instructional content for learning. USA- CAEP Accreditation Standards (2015) Area: Standard 1: CONTENT AND PEDAGOGICAL KNOWLEDGE Standard: Candidate Knowledge, Skills, and Professional Dispositions In	Performance:         6(a) The teacher balances the use of formative and summative assessment as appropriate to support, verify, and document learning.           Does not clearly communicate learning expectations to students and sets a specify carry purpose for instruction, which may require further clarification.         Clearly communicates learning expectations to students and sets a specify cuppose for instruction and heips students to sets a specify cuppose for instruction and heips students to set as a specify cuppose for instruction and heips students to set as a specify or the set as a specify or other appropriate Connecticut content standards.           Standards         C1- Connecticut Common Core of Teaching (2014)         Domain: 3: Instruction for Active Learning - Teachers implement instruction to engage students in rigorous and relevant learning and to promote their curiosity about the world a targe by: Indicator: 3a. Implementing Instructional content for learning.         USA - CAFP Accreditation Standards (2015)           Area: Standard 1: CONTENT AND PEDAGOGICAL NNOWLEDGE         Standard: Standard 47: Planning for Instruction. The teacher plans instruction that supports every student in meeting rigorous learning goals by drawing upon knowledge of clearner as, curiculum, cross-disciplinary skills, and pedagogy, as well as knowledge of learners and the community context.           Performance:         To connecticut Common Core of Teaching (2014)           Standard:         Standards (2015)           Area: Standard 47: Planning for Instruction. The teacher plans instruction that supports every student in meeting rigorous learning goals by drawing upon knowledge of clearner as, curiculum, cross-disciplinary skills, onboy apapropriate strategies and

	Below Standard	Developing	Proficient	Score/Level
18. Content progression and level of challenge	Presents instructional content that lacks a logical progression and/or level of challenge is at an inappropriate level to advance student learning.	Presents instructional content in a generally logical progression and/or at a somewhat- appropriate level of challenge to advance student learning.	Clearly presents instructional content in a logical and purposeful progression and at an appropriate level of challenge to advance learning of all students.	
[ESSENTIAL ITEM]	curiosity about the world at large by: Indicator: 3a. Implementing instructional conte USA- CAEP Accreditation Standards (2015) Area: Standard 1: CONTENT AND PEDAGOG Standard: Candidate Knowledge, Skills, and P Indicator: 1.1 Candidates demonstrate an understanding learning; content; instructional practice; and pro USA- InTASC Model Core Teaching Standar Standard: Standard #7: Planning for Instructio knowledge of content areas, curriculum, cross- Performance:	achers implement instruction to engage students in i ent for learning. ICAL KNOWLEDGE rofessional Dispositions of the 10 InTASC standards at the appropriate prog ofessional responsibility. ds (2011)	ression level(s)4 in the following categories: the learner and student in meeting rigorous learning goals by drawing upon dge of learners and the community context.	
19. Literacy Strategies	Presents instruction with few opportunities for students to develop literacy skills and/or academic vocabulary.	Presents instruction with some opportunities for students to develop literacy skills and/or academic vocabulary.	Presents instruction that consistently integrates multiple literacy strategies and explicit instruction in academic vocabulary.	
	curiosity about the world at large by: Indicator: 3a. Implementing instructional conte USA- CAEP Accreditation Standards (2015) Area: Standard 1: CONTENT AND PEDAGOG Standard: Candidate Knowledge, Skills, and P Indicator: 1.1 Candidates demonstrate an understanding learning; content; instructional practice; and pro USA- InTASC Model Core Teaching Standar Standard: Standard #7: Planning for Instructio knowledge of content areas, curriculum, cross- Essential Knowledge:	achers implement instruction to engage students in i ent for learning. ICAL KNOWLEDGE rofessional Dispositions of the 10 InTASC standards at the appropriate prog ofessional responsibility. ds (2011)	ression level(s)4 in the following categories: the learner and student in meeting rigorous learning goals by drawing upon tge of learners and the community context.	
20. Strategies, tasks and questions	Includes tasks that do not lead students to construct new and meaningful learning and that focus primarily on low cognitive demand or recall of information.	Includes a combination of tasks and questions in an attempt to lead students to construct new learning, but are of low cognitive demand and/or recall of information with some opportunities for problem- solving,	Employs differentiated strategies, tasks and questions that cognitively engage students in constructing new and meaningful learning through appropriately integrated recall, problem-solving, critical and creative thinking,	

	Below Standard	Developing	Proficient	Score/Level				
		critical thinking and/or purposeful discourse or inquiry.	purposeful discourse and/or inquiry. At times, students take the lead and develop their own questions and problem-solving strategies.					
	Standards         CT- Connecticut Common Core of Teaching (2014)         Domain: 3: Instruction for Active Learning - Teachers implement instruction to engage students in rigorous and relevant learning and to promote their curiosity about the world at large by:         Indicator: 3b. Leading students to construct meaning and apply new learning through the use of a variety of differentiated and evidence-based learning strategies.         USA- CAEP Accreditation Standards (2015)         Area: Standard 1: CONTENT AND PEDAGOGICAL KNOWLEDGE         Standard: Candidate Knowledge, Skills, and Professional Dispositions         Indicator:         1.1 Candidates demonstrate an understanding of the 10 InTASC standards at the appropriate progression level(s)4 in the following categories: the learner and learning;							
	USA- InTASC Model Core Teaching Standards Standard: Standard #8: Instructional Strategies Th understanding of content areas and their connection Performance:	content; instructional practice; and professional responsibility. USA- InTASC Model Core Teaching Standards (2011) Standard: Standard #8: Instructional Strategies The teacher understands and uses a variety of instructional strategies to encourage learners to develop deep understanding of content areas and their connections, and to build skills to apply knowledge in meaningful ways. Performance: 8(b) The teacher continuously monitors student learning, engages learners in assessing their progress, and adjusts instruction in response to student learning needs.						
21. Instructional resources and flexible	Uses resources and/or groupings that do not cognitively engage students or support new learning.	Uses resources and/or groupings that moderately engage students cognitively and support new learning.	Uses resources and flexible groupings that cognitively engage students in demonstrating new learning in multiple ways, including application of new learning to make interdisciplinary, real world, career or global connections.					
groupings	the world at large by: Indicator: 3b. Leading students to construct mean USA- CAEP Accreditation Standards (2015) Area: Standard 1: CONTENT AND PEDAGOGICA Standard: Candidate Knowledge, Skills, and Profe Indicator: 1.1 Candidates demonstrate an understanding of t content; instructional practice; and professional res USA- InTASC Model Core Teaching Standards	ers implement instruction to engage students in rigo ing and apply new learning through the use of a va LLKNOWLEDGE ssional Dispositions he 10 InTASC standards at the appropriate progres sponsibility. (2011) le teacher understands how to connect concepts ar ng related to authentic local and global issues.	brous and relevant learning and to promote their curiosity about riety of differentiated and evidence-based learning strategies. ssion level(s)4 in the following categories: the learner and learning; nd use differing perspectives to engage learners in critical					

	Below Standard	Developing	Proficient	Score/Level				
22. Student responsibility and independence			opportunities for students to develop independence as learners and share responsibility for the learning					
	about the world at large by: Indicator: 3b. Leading students to construct meani strategies. USA- CAEP Accreditation Standards (2015) Area: Standard 1: CONTENT AND PEDAGOGICA Standard: Candidate Knowledge, Skills, and Profe Indicator: 1.1 Candidates demonstrate an understanding of th learning; content; instructional practice; and profes USA- InTASC Model Core Teaching Standards ( Standard: Standard #7: Planning for Instruction. T knowledge of content areas, curriculum, cross-disc Essential Knowledge:	ers implement instruction to engage students in rigorous ing and apply new learning through the use of a variety of L KNOWLEDGE ssional Dispositions ne 10 InTASC standards at the appropriate progression I sional responsibility. <b>2011)</b> he teacher plans instruction that supports every student iplinary skills, and pedagogy, as well as knowledge of lea	tudents in rigorous and relevant learning and to promote their curiosity e use of a variety of differentiated and evidence-based learning priate progression level(s)4 in the following categories: the learner and ports every student in meeting rigorous learning goals by drawing upon					
23. Criteria for student success	Does not communicate criteria for success and/or opportunities for students to self- assess are rare.	Communicates general criteria for success and provides limited opportunities for students to self-assess.	Communicates specific criteria for success and provides multiple opportunities for students to self-assess.					
	Standards         CT- Connecticut Common Core of Teaching (2014)         Domain: 3: Instruction for Active Learning - Teachers implement instruction to engage students in rigorous and relevant learning and to promote their curiosity about the world at large by:         Indicator: 3c. Assessing student learning, providing feedback to students and adjusting instruction.         USA- CAEP Accreditation Standards (2015)         Area: Standard 1: CONTENT AND PEDAGOGICAL KNOWLEDGE         Standard: Candidate Knowledge, Skills, and Professional Dispositions         Indicator:         1.1 Candidates demonstrate an understanding of the 10 InTASC standards at the appropriate progression level(s)4 in the following categories: the learner and learning; content; instructional practice; and professional responsibility.         USA- InTASC Model Core Teaching Standards (2011)         Standard: Standard #6: Assessment. The teacher understands and uses multiple methods of assessment to engage learners in their own growth, to monitor learner progress, and to guide the teacher's and learner's decision making.         Performance:         6(d) The teacher engages learners in understanding and identifying quality work and provides them with effective descriptive feedback to guide their progress toward that work.							

	Below Standard	Developing	Proficient	Score/Level		
24. Ongoing assessment of student learning [ESSENTIAL	Assesses student learning with focus limited to task completion and/or compliance rather than student achievement of lesson purpose/objective.	Assesses student learning with focus on whole-class progress toward achievement of the intended instructional outcomes.	Assesses student learning with focus on eliciting evidence of learning at critical points in the lesson in order to monitor individual and group progress toward achievement of the intended instructional outcomes.			
ITEM]						
25. Feedback to students	Provides no meaningful feedback or feedback lacks specificity and/or is inaccurate.	e and summative assessment as appropriate to Provides feedback that partially guides students toward the intended instructional outcomes.	Provides individualized, descriptive feedback that is accurate, actionable and helps students advance their learning.			
[ESSENTIAL ITEM]	curiosity about the world at large by: Indicator: 3c. Assessing student learning, pro USA- CAEP Accreditation Standards (2015) Area: Standard 1: CONTENT AND PEDAGOO Standard: Candidate Knowledge, Skills, and F Indicator: 1.1 Candidates demonstrate an understanding learning; content; instructional practice; and p USA- InTASC Model Core Teaching Standa Standard: Standard #6: Assessment. The tea learner progress, and to guide the teacher's a Performance:	Acchers implement instruction to engage studen viding feedback to students and adjusting instru GICAL KNOWLEDGE Professional Dispositions of the 10 InTASC standards at the appropriate rofessional responsibility. rds (2011) cher understands and uses multiple methods of nd learner's decision making.	ts in rigorous and relevant learning and to promote their ction. progression level(s)4 in the following categories: the learner and f assessment to engage learners in their own growth, to monitor y each student's learning needs and to develop differentiated			
26. Instructional adjustment	Makes no attempts to adjust instruction.	Makes some attempts to adjust instruction that is primarily in response to whole group performance.	Adjusts instruction as necessary in response to individual and group performance.			

	Below Standard	Developing	Proficient	Score/Level			
[ESSENTIAL ITEM]	Standards         CT- Connecticut Common Core of Teaching (2014)         Domain: 3: Instruction for Active Learning - Teachers implement instruction to engage students in rigorous and relevant learning and to promote their curiosity about the world at large by:         Indicator: 3c. Assessing student learning, providing feedback to students and adjusting instruction.         USA- CAEP Accreditation Standards (2015)         Area: Standard 1: CONTENT AND PEDAGOGICAL KNOWLEDGE         Standard: Candidate Knowledge, Skills, and Professional Dispositions         Indicator:         1.1 Candidates demonstrate an understanding of the 10 InTASC standards at the appropriate progression level(s)4 in the following categories: the learner and learning; content; instructional practice; and professional responsibility.         USA- InTASC Model Core Teaching Standards (2011)         Standard: Standard #6: Assessment. The teacher understands and uses multiple methods of assessment to engage learners in their own growth, to monitor learner progress, and to guide the teacher's and learner's decision making.         Performance:         6(h) The teacher prepares all learners for the demands of particular assessment formats and makes appropriate accommodations in assessments or testing conditions, especially for learners with disabilities and language learning needs.						
27. Teacher self-evaluation and reflection and impact on	Insufficiently reflects on/analyzes practice and impact on student learning.	Self-evaluates and reflects on practice and impact on student learning, but makes limited efforts to improve individual practice.	Self-evaluates and reflects on individual practice and its impact on student learning, identifies areas for improvement, and takes action to improve professional practice.				
student learning [ESSENTIAL ITEM]	Standards         CT- Connecticut Common Core of Teaching (2014)         Domain: 4: Professional Responsibilities and Teacher Leadership - Teachers maximize support for student learning by developing and demonstrating professionalism, collaboration and leadership by:         Indicator: 4a. Engaging in continuous professional learning to impact instruction and student learning.         USA- CAEP Accreditation Standards (2015)         Area: Standard 1: CONTENT AND PEDAGOGICAL KNOWLEDGE         Standard: Candidate Knowledge, Skills, and Professional Dispositions         Indicator:         1.1 Candidates demonstrate an understanding of the 10 InTASC standards at the appropriate progression level(s)4 in the following categories: the learner and learning; content; instructional practice; and professional responsibility.         USA- InTASC Model Core Teaching Standards (2011)         Standard 1: Standard #9: Professional Learning and Ethical Practice. The teacher engages in ongoing professional learning and uses evidence to continually evaluate his/her practice, particularly the effects of his/her choices and actions on others (learners, families, other professionals, and the community), and adapts practice to meet the needs of each learner.         Essential Knowledge:       9(g) The teacher understands and knows how to use a variety of self-assessment and problem-solving strategies to analyze and reflect on his/her practice and to plan for adaptations/adjustments.						
28. Response to feedback	Unwillingly accepts supervisor feedback and recommendations for improving practice. Reluctantly accepts supervisor feedback and recommendations for improving practice but changes in practice based on feedback and in practice are limited.						
[ESSENTIAL ITEM]	Standards CT- Connecticut Common Core of Teaching (2014) Domain: 4: Professional Responsibilities and Teacher Leadership - Teachers maximize support for student learning by developing and demonstrating professionalism, collaboration and leadership by:						

	Below Standard	Developing	Proficient	Score/Level			
	USA- CAEP Accreditation Standards (2015) Area: Standard 1: CONTENT AND PEDAGOGIC Standard: Candidate Knowledge, Skills, and Pro Indicator: 1.1 Candidates demonstrate an understanding o and learning; content; instructional practice; and USA- InTASC Model Core Teaching Standard Standard: Standard #9: Professional Learning a continually evaluate his/her practice, particularly community), and adapts practice to meet the new Performance:	fessional Dispositions i the 10 InTASC standards at the appropriate progression level(s)4 in the following categories: the learner professional responsibility. <b>5 (2011)</b> and Ethical Practice. The teacher engages in ongoing professional learning and uses evidence to the effects of his/her choices and actions on others (learners, families, other professionals, and the eds of each learner. agues, the teacher uses a variety of data (e.g., systematic observation, information about learners,					
29. Professional learning	Attends required professional learning opportunities but resists participating.	Participates in professional learning when asked but makes minimal contributions.	Participates actively in required professional learning and seeks out opportunities within and beyond the school to strengthen skills and apply new learning to practice				
	professionalism, collaboration and leadership by Indicator: 4a. Engaging in continuous profession USA- CAEP Accreditation Standards (2015) Area: Standard 1: CONTENT AND PEDAGOGIC Standard: Candidate Knowledge, Skills, and Pro- Indicator: 1.1 Candidates demonstrate an understanding o and learning; content; instructional practice; and USA- InTASC Model Core Teaching Standards Standard: Standard #9: Professional Learning a continually evaluate his/her practice, particularly community), and adapts practice to meet the new Performance:	acher Leadership - Teachers maximize support fo nal learning to impact instruction and student learni CAL KNOWLEDGE dessional Dispositions f the 10 InTASC standards at the appropriate prog professional responsibility. <b>s (2011)</b> and Ethical Practice. The teacher engages in ongo the effects of his/her choices and actions on other eds of each learner.	ression level(s)4 in the following categories: the learner				
30. Collaboration with colleagues	Participates in required activities to review data but does not use data to adjust instructional practices.	Participates minimally with colleagues to analyze data and uses results to make minor adjusts to instructional practices.	Collaborates with colleagues on an ongoing basis to synthesize and analyze data and adjusts subsequent instruction to improve student learning.				
	professionalism, collaboration and leadership by	acher Leadership - Teachers maximize support fo	r student learning by developing and demonstrating student learning.				

	Below Standard	Developing	Proficient	Score/Level		
	Area: Standard 1: CONTENT AND PEDAGOGICAL KNOWLEDGE Standard: Candidate Knowledge, Skills, and Professional Dispositions Indicator: 1.1 Candidates demonstrate an understanding of the 10 InTASC standards at the appropriate progression level(s)4 in the following categories: the learner and learning; content; instructional practice; and professional responsibility. USA- InTASC Model Core Teaching Standards (2011) Standard: Standard #9: Professional Learning and Ethical Practice. The teacher engages in ongoing professional learning and uses evidence to continually evaluate his/her practice, particularly the effects of his/her choices and actions on others (learners, families, other professionals, and the community), and adapts practice to meet the needs of each learner. Performance: 9(c) Independently and in collaboration with colleagues, the teacher uses a variety of data (e.g., systematic observation, information about learners, research) to evaluate the outcomes of teaching and learning and to adapt planning and practice.					
31. Contribution to professional	Disregards ethical codes of conduct and professional standards.	Acts in accordance with ethical codes of conduct and professional standards.	Consistently makes ethical decisions and adheres to professional standards.			
learning environment [ESSENTIAL ITEM]	professionalism, collaboration and leadership by Indicator: 4b. Collaborating to develop and sust USA- CAEP Accreditation Standards (2015) Area: Standard 1: CONTENT AND PEDAGOGIO Standard: Candidate Knowledge, Skills, and Pro Indicator: 1.1 Candidates demonstrate an understanding of and learning; content; instructional practice; and USA- InTASC Model Core Teaching Standard Standard: Standard #9: Professional Learning a continually evaluate his/her practice, particularly community), and adapts practice to meet the ne Critical Disposition:	eacher Leadership - Teachers maximize support for st r: ain a professional learning environment to support stu CAL KNOWLEDGE ofessional Dispositions of the 10 InTASC standards at the appropriate progress professional responsibility. <b>s (2011)</b> and Ethical Practice. The teacher engages in ongoing the effects of his/her choices and actions on others (1)	dent learning. sion level(s)4 in the following categories: the learner professional learning and uses evidence to earners, families, other professionals, and the			
32. Ethical use of technology [ESSENTIAL ITEM]	Ethical use chnology       Disregards established rules and policies in accessing and using information and technology in a safe, legal and ethical manner.       Adheres to established rules and policies in accessing and using information and technology in a safe, legal and ethical manner.       Models safe, legal and ethical use of information and technology and takes steps to prevent th misuse of information and technology.					
	professionalism, collaboration and leadership by	eacher Leadership - Teachers maximize support for st r: ain a professional learning environment to support stu CAL KNOWLEDGE				

	Below Standard	Developing	Proficient	Score/Level		
	<ul> <li>1.1 Candidates demonstrate an understanding of the 10 InTASC standards at the appropriate progression level(s)4 in the following categories: the learner and learning; content; instructional practice; and professional responsibility.</li> <li>USA- InTASC Model Core Teaching Standards (2011)</li> <li>Standard: Standard #9: Professional Learning and Ethical Practice. The teacher engages in ongoing professional learning and uses evidence to continually evaluate his/her practice, particularly the effects of his/her choices and actions on others (learners, families, other professionals, and the community), and adapts practice to meet the needs of each learner.</li> <li>Performance:</li> <li>9(f) The teacher advocates, models, and teaches safe, legal, and ethical use of information and technology including appropriate documentation of sources and respect for others in the use of social media.</li> </ul>					
33. Positive school climate	Does not contribute to a positive school climate.	Participates in school-wide efforts to develop a positive school climate but makes minimal contributions.	Engages with colleagues, students and families in developing and sustaining a positive school climate.			
	Standards         CT- Connecticut Common Core of Teaching (2014)         Domain: 4: Professional Responsibilities and Teacher Leadership - Teachers maximize support for student learning by developing and demonstrating professionalism, collaboration and leadership by:         Indicator: 4c. Working with colleagues, students and families to develop and sustain a positive school climate that supports student learning.         USA- CAEP Accreditation Standards (2015)         Area: Standard 1: CONTENT AND PEDAGOGICAL KNOWLEDGE         Standard: Candidate Knowledge, Skills, and Professional Dispositions         Indicator:         1.1 Candidates demonstrate an understanding of the 10 InTASC standards at the appropriate progression level(s)4 in the following categories: the learner and learning; content; instructional practice; and professional responsibility.         USA- InTASC Model Core Teaching Standards (2011)         Standard: Standard #10: Leadership and Collaboration. The teacher seeks appropriate leadership roles and opportunities to take responsibility for student learning, to collaborate with learners, families, colleagues, other school professionals, and community members to ensure learner growth, and to advance the profession.         Performance:       10(c) The teacher engages collaboratively in the schoolwide effort to build a shared vision and supportive culture, identify common goals, and monitor and					
34. Family and community engagement	Does not utilize opportunities to communicate productively with families about student academic or behavioral performance.	Utilizes available opportunities to communicate with families about student academic or behavioral performance and participates in required reports and conferences.	Communicates frequently and proactively with families about learning expectations and student academic or behavioral performance and develops positive relationships with families to promote student success.			
	Standards         CT- Connecticut Common Core of Teaching (2014)         Domain: 4: Professional Responsibilities and Teacher Leadership - Teachers maximize support for student learning by developing and demonstrating professionalism, collaboration and leadership by:         Indicator: 4c. Working with colleagues, students and families to develop and sustain a positive school climate that supports student learning.         USA- CAEP Accreditation Standards (2015)         Area: Standard 1: CONTENT AND PEDAGOGICAL KNOWLEDGE         Standard: Candidate Knowledge, Skills, and Professional Dispositions         Indicator:         1.1 Candidates demonstrate an understanding of the 10 InTASC standards at the appropriate progression level(s)4 in the following categories: the learner and learning; content; instructional practice; and professional responsibility.					

	Below Standard	Developing	Proficient	Score/Level			
	learning, to collaborate with learners, families, colle the profession. <b>Performance:</b>	adership and Collaboration. The teacher seeks appropriate leadership roles and opportunities to take responsibility for student earners, families, colleagues, other school professionals, and community members to ensure learner growth, and to advance aboratively with learners and their families to establish mutual expectations and ongoing communication to support learner					
35. Culturally responsive communications	Sometimes demonstrates lack of respect for cultural differences when communicating with students and families OR demonstrates bias and/or negativity in the community.	Generally communicates with families and the community in a culturally respectful manner.	Consistently communicates with families and the community in a culturally respectful manner.				
	Standards         CT- Connecticut Common Core of Teaching (2014)         Domain: 4: Professional Responsibilities and Teacher Leadership - Teachers maximize support for student learning by developing and demonstrating professionalism, collaboration and leadership by:         Indicator: 4c. Working with colleagues, students and families to develop and sustain a positive school climate that supports student learning.         USA- CAEP Accreditation Standards (2015)         Area: Standard 1: CONTENT AND PEDAGOGICAL KNOWLEDGE         Standard: Candidate Knowledge, Skills, and Professional Dispositions         Indicator:         1.1 Candidates demonstrate an understanding of the 10 InTASC standards at the appropriate progression level(s)4 in the following categories: the learner learning; content; instructional practice; and professional responsibility.         USA-InTASC Model Core Teaching Standards (2011)         Standard: Standard #10: Leadership and Collaboration. The teacher seeks appropriate leadership roles and opportunities to take responsibility for studer learning, to collaborate with learners, families, colleagues, other school professionals, and community members to ensure learner growth, and to advance the profession.         Performance:       10(d) The teacher works collaboratively with learners and their families to establish mutual expectations and ongoing communication to support learner development and achievement.						

## Office of School-Community Partnerships - Stipend Form

The School of Education and Professional Studies, Office of School-Community Partnerships thanks you for your role as a cooperating teacher in Central Connecticut State University's Educator Preparation Program. Providing our students with the opportunity to learn from an experienced, active teacher is integral to the success of our program.

Your expertise and mentorship is highly valuable and we appreciate your willingness to inspire and nurture the next generation of educators. As a token of our appreciation, we offer you a \$250 stipend for a 16-week placement, or \$150 stipend for an 8-week placement.

Please provide the information requested below, fill out the form on the second page, and return using one of the following three methods:

#### 1. Mail hard copy to:

Barbara Budaj Office of School-Community Partnerships School of Education and Professional Studies Barnard Hall, Room 327-02 CCSU 1615 Stanley Street, New Britain CT, 06050

## OR

#### 2. Email scanned copy to barbara.budaj@ccsu.edu

**Please note**: The University is required by the IRS to have a completed W-9 form on file for each stipend payment. The W-9 (including instructions) is available online at <u>https://www.irs.gov/pub/irs-pdf/fw9.pdf</u>; a copy is also provided on the back of this form for your convenience. Please complete and sign the W-9 and submit with this stipend request.

Regarding direct deposit: If at any time you completed a direct deposit form as a student or employee of CCSU and never canceled it, the payment will go to that account. If you have not received the stipend in a timely manner, check for direct deposit. If you have any questions, please contact us and we will be happy to investigate further for you.

 Your Name:
Street Address:
City, State, Zip:
 Your Email:
 Mentee's Name:

## OR

## 3. Complete the electronic copy of this form, which will be emailed to you via Adobe Sign.

Sincerely,

Barbara M. Budaj, Assistant Director Office of School-Community Partnerships, School of Education and Professional Studies

#### W-9 form on reverse; please complete. Thank you

56 | Page

Form <b>W-9</b>
(Rev. October 2018)
Department of the Treasury
Internal Revenue Service

## Request for Taxpayer Identification Number and Certification

Bevenue Service
 Go to www.irs.gov/FormW9 for instructions and the latest information.
 Name (as shown on your income tax return). Name is required on this line; do not leave this line blank.

L											
	2 Business name/disregarded entity name, if different from above										
page 3.	Check appropriate box for federal tax classification of the person whose na following seven boxes.	me is entered on line 1. Che	ock only o	one of		4 Exemptions (codes apply only to certain entities, not individuals; see instructions on page 3):					
5	Individual/sole proprietor or C Corporation S Corporation Partnership Trust/estate single-member LLC					Exemp	t payee	code (i	f any)		
ty b	Limited liability company. Enter the tax classification (C=C corporation,	S=S corporation, P=Partner	ship) 🕨 🔄						-		
Print or type. Specific Instructions	Note: Check the appropriate box in the line above for the tax classification of the single-memt LLC if the LLC is classified as a single-member LLC that is disregarded from the owner unless another LLC that is not disregarded from the owner for U.S. federal tax purposes. Otherwise, is disregarded from the owner should check the appropriate box for the tax classification of its			ner unless the owner of the LLC is therwise, a single-member LLC that				code (if any)			
ec	Other (see instructions) >>				6	Applies t	o accounts	maintaine	nd outsi	de the U.S.)	
See Sp	5 Address (number, street, and apt. or suite no.) See instructions.		Request	er's na	ime an	d addi	ress (op	tional)			
<i>"</i>	6 City, state, and ZIP code										
ŀ	7 List account number(s) here (optional)										
Part	Taxpayer Identification Number (TIN)										
	our TIN in the appropriate box. The TIN provided must match the na	me given on line 1 to ave	bid	Socia	al secu	rity nu	umber				
	withholding. For individuals, this is generally your social security nu		ora			] Г		] Г	$\top$		
	It alien, sole proprietor, or disregarded entity, see the instructions for , it is your employer identification number (EIN). If you do not have a		ta			-		-			
TIN, lat		number, see now to ge		or	-						
Note:	f the account is in more than one name, see the instructions for line	1. Also see What Name a	and	Empl	oyer id	lentifi	cation r	numbei	(		
Numbe	r To Give the Requester for guidelines on whose number to enter.				-						
Part	II Certification		I								
Under	penalties of perjury, I certify that:										
2. I am Serv	number shown on this form is my correct taxpayer identification nun not subject to backup withholding because: (a) I am exempt from ba ice (IRS) that I am subject to backup withholding as a result of a failu onger subject to backup withholding; and	ackup withholding, or (b)	I have n	not be	en not	ified	by the	Interna			
	a U.S. citizen or other U.S. person (defined below); and										
4. The	FATCA code(s) entered on this form (if any) indicating that I am exen	npt from FATCA reportin	g is corr	ect.							
you hav acquisi other th	ation instructions. You must cross out item 2 above if you have been in refailed to report all interest and dividends on your tax return. For real e tion or abandonment of secured property, cancellation of debt, contribu- tion interest and dividends, you are not required to sign the certification,	state transactions, item 2 tions to an individual retire	does no ement ar	t appl range	y. For ment (	mortg IRA), a	age int and ger	erest p nerally,	baid, payr	ments	
Sign Here	Signature of U.S. person ►	ſ	Date 🕨								
Gen	eral Instructions	<ul> <li>Form 1099-DIV (div funds)</li> </ul>	/idends,	inclu	ding th	nose f	from st	ocks o	or mu	itual	
Section noted.	references are to the Internal Revenue Code unless otherwise	<ul> <li>Form 1099-MISC ( proceeds)</li> </ul>	various t	types	of inco	ome,	prizes,	awaro	ls, or	gross	
related	developments. For the latest information about developments to Form W-9 and its instructions, such as legislation enacted ey were published, go to www.irs.gov/FormW9.	<ul> <li>Form 1099-B (stoc transactions by brok</li> </ul>		tual fu	ind sal	es ar	nd certa	ain oth	er		
		<ul> <li>Form 1099-S (proc</li> </ul>									
Purp	ose of Form	<ul> <li>Form 1099-K (mercent)</li> </ul>									
informa	vidual or entity (Form W-9 requester) who is required to file an attion return with the IRS must obtain your correct taxpayer action purport (TIM) which may be your correct acpayer attion purport.	<ul> <li>Form 1098 (home r 1098-T (tuition)</li> </ul>			rest), 1	1098-	E (stud	lent lo	an int	terest),	
	cation number (TIN) which may be your social security number individual taxpayer identification number (ITIN), adoption	<ul> <li>Form 1099-C (cand</li> </ul>							_		
taxpay	er identification number (ATIN), or employer identification number	Form 1099-A (acqu									
	N), to report on an information return the amount paid to you, or other an untreportable on an information return Examples of information alien), to provide your correct TIN.					lent					

If you do not return Form W-9 to the requester with a TIN, you might be subject to backup withholding. See What is backup withholding, later.

Cat. No. 10231X

returns include, but are not limited to, the following.

· Form 1099-INT (interest earned or paid)

Form W-9 (Rev. 10-2018)